



Final report on the establishment of the National Information

Sharing Mechanism (NISM) on the Implementation of

the

Global Plan of Action for the Conservation and Sustainable Utilization of Plant Genetic Resources for Food and Agriculture in Bhutan

> National Biodiversity Centre Ministry of Agriculture and Forests Serbithang: Thimphu BHUTAN

Table of Contents

Acknowledgementiii
Executive Summary iv
List of Acronyms and Local Namesv
Part I 1
Chapter 1: Introduction to the project
Chapter 2: Project Implementation Process
2.1 Formation of technical task force
2.2 Technical task force and stakeholder consultation meetings and workshops
2.3: Refresher training for the data manager and data entry personnel
2.4: Data collection and entry process
2.5: Data validation, analysis and report writing process
2.6 Development of Bhutan NISM website and linkage to WISM and NBC website
2.7 Other activities supported by NISM project
Part II
Chapter 3: Status of PGRFA database in the country at the start of the project
Chapter 4: Current status of PGRFA diversity and programs in the country based on analysis of
NISM data base
A. In Situ Conservation and Development
Priority Activity Area 1: Surveying and Inventorying Plant Genetic Resources for Food and Agriculture
Priority Activity Area 2: Supporting On-Farm Management and Improvement of Plant Genetic Resources for Food and Agriculture
Priority Activity Area 3: Assisting Farmers in Disaster Situations to Restore Agricultural Systems
Priority Activity Area 4: Promoting <i>In Situ</i> Conservation of Crop Wild Relatives and Wild Plants for Food Production
B. <i>Ex- Situ</i> Conservation
Priority Activity Area 5: Sustaining Existing Ex Situ Collections
Priority Activity Area 6: Regenerating Threatened Ex Situ Accessions
Priority Activity Area 7: Supporting Planned and Targeted Collecting of Plant Genetic Resources for Food and Agriculture
Priority Activity Area 8: Expanding <i>Ex Situ</i> Conservation Activities
C. Utilization of Plant Genetic Resources

Priority Activity Area 9: Expanding the Characterization, Evaluation and Number of Core Collections to Facilitate Use
Priority Activity Area 10: Increasing Genetic Enhancement and Base-Broadening Efforts
Priority Activity Area 11: Promoting Sustainable Agriculture through Diversification of Crop Production and Broader Diversity in Crops
Priority Activity Area 12: Promoting Development and Commercialization of Under- Utilized Crops and Species
Priority Activity Area 13: Supporting Seed Production and Distribution
Priority Activity Area 14: Developing New Markets for Local Varieties and 'Diversity- Rich' Products
D. Institutions and Capacity building
Priority Activity Area 15: Building Strong National Programmes
Priority Activity Area 16 : Promoting Networks for Plant Genetic Resources for Food and Agriculture
Priority Activity Area 17: Constructing Comprehensive Information Systems for Plant Genetic Resources for Food and Agriculture
Priority Activity Area 18: Developing Monitoring and Early Warning Systems for Loss of Plant Genetic Resources for Food and Agriculture
Priority Activity Area 19: Expanding and Improving Education and Training
Priority Activity Area 20: Promoting Public Awareness of the Value of Plant Genetic Resources for Food and Agriculture Conservation and Use
Chapter 5: Constraints in project implementation
Chapter 6: Conclusion and way forward
References
Annexure 1: Programme/project/activity relating to sustaining ex situ collectioni
Annexure 2: Details of <i>ex situ</i> collections in the countryiii
Annex 3: Crop breeding programs carried out in the country
Annex 4: Programs/projects/activities related to seed production and distribution in the country.
ix
Annexure 5: List of registered, released and cultivated varieties
Annexure 6: Expenditure Statement

Acknowledgement

The National Biodiversity Centre, the National Focal Point for the project "Capacity building and enhanced regional collaboration for the Conservation and Sustainable Use of Plant genetic Resources in Asia" (GCP/RAS/240/JPN) would like to thank the Government of Japan for the financial support given for the project and the FAO for facilitating this project and providing technical support. This report is the outcome of inputs and support provided by various national institutions and organizations involved in PGRFA activities. Therefore, the Centre is deeply indebted to each and every staff involved in providing the data and information for this project from the following institutions:

- Department of Agriculture, MoAF, RGoB
- Horticulture Division, DoA, MoAF, RGoB
- National Organic Program, Horticulture Division, DoA, MoAF, RGoB.
- National Potato Development Program, DoA, MoAF, RGoB
- National Seed Centre, DoA, MoAF, RGOB
- RNR-RDC, Bajo, DoA, MoAF, RGoB
- RNR-RDC, Wengkhar, MoAF, RGoB
- Department of Forests and Park Services.
- Council for RNR Research of Bhutan (CoRRB)

Executive Summary

Bhutan endorsed and signed the Government of Japan funded project "Capacity building and enhanced regional collaboration for the Conservation and Sustainable Use of Plant genetic Resources in Asia (GCP/RAS/240/JPN)" in November, 2008. This is a regional cooperative project between FAO and the member countries. The project activities are closely linked to and contribute to FAO global efforts to support the implementation, monitoring and updating the GPA-PGRFA, which is a supporting component of ITPGRFA.

Through this project, Bhutan developed the National Information Sharing Mechanism (NISM) on PGRFA programs and activities. National Biodiversity Center (NBC) as the National Focal Point for the project led the project implementation in collaboration with eight other stakeholders from within the Ministry of Agriculture and Forests.

With the institutionalization of PGR programs in the country since 1998, significant progress has been made in the field of PGR conservation and sustainable utilization. Bhutan has also addressed most of the GPA-PGRFA priority areas. Noteworthy achievements are the completion of a baseline survey and inventory of field crops of the country, the establishment of a national *ex-situ* conservation facility (National Gene bank) along with more than 1100 accessions of crop landraces, promotion of on-farm conservation, targeted support for product development and commercialization of under-utilized crops, promotion of agriculture through crop diversification, etc. Since the first country report on PGRFA status to FAO in 1996, the research centres have released more than 145 improved crop varieties.

Some of the major GPA areas that need to be addressed urgently are the development of a national action plan to address disaster situations in the agriculture system, monitoring and early warning system for genetic erosion, enhancement of seed production and distribution system, including seeds of landraces, characterization and evaluation of the existing collections, and survey and inventory of Crop Wild Relatives (CWR) and wild food plants.

Final Report on NISM-GPA Bhutan

List of Acronyms and Local Names

AEZ	Agro-ecological zone
BAP	Biodiversity Action Plan
BPDP	Bhutan Potato Development Program
BUCAP	Biodiversity Use and Conservation Asia Program
CD	Compact Disc
CGIAR	Consultative Group in International Agriculture Research
CNR	College of Natural resources
CWR	Crop Wild Relatives
CoRRB	Council for Renewable Natural Resources Research of Bhutan
DAMC	Department of Agriculture Marketing and Cooperatives
DoA	Department of Agriculture
DoFPS	Department of Forests and Park Services
DPA	Department of Public Accounts.
FAO	Food and Agriculture Organization
GEF	Global Environment Facility
GNHC	Gross National Happiness Commission
GPA	Global Plan of Action
IRRI	International Rice Research Institute
ILCCP	Integrated Livestock and Crop Conservation Project
ITPGRFA	International Treaty on Plant Genetic Resources for Food and
	Agriculture
MoAF	Ministry of Agriculture and Forests
MAP	Marketing, Accessibility and Production
NBC	National Biodiversity Centre
NEC	National Environment Commission
NBPGR	National Bureau of Plant Genetic Resources
NISM	National Information Sharing Mechanism
NFP	National Focal Point
NGO	Non Governmental Organization
PGRFA	Plant Genetic Resources for Food and Agriculture
PPD	Policy and Planning Division
PGR	Plant Genetic Resources
PPB	Participatory Plant Breeding
PVS	Participatory Varietal Selection
PAM	Production, Accessibility and Marketing
RNR	Renewable Natural Resources
RNRRDC	Renewable Natural Resources Research and Development Centre
RGoB	Royal Government of Bhutan
SAARC	South Asian Association for Regional Cooperation
SH	Stakeholder
TRC	Technology Release Committee
TTF	Technical Task Force
UNDP	United Nations Development Program

Final Report on NISM-GPA Bhutan

Page v

Local Terms

Geog Dzongkha Dzongkhag Block National Language District

Final Report on NISM-GPA Bhutan

Page vi

Part I

Chapter 1: Introduction to the project

Bhutan ratified the International Treaty on Plant Genetic Resources for Food and Agriculture (PGRFA) on 2nd September 2003 and since then the country has endeavored to abide and promote implementation of its obligations. The project "Capacity building and enhanced regional collaboration for the Conservation and Sustainable Use of Plant genetic Resources in Asia (GCP/RAS/240/JPN)" endorsed and signed in November, 2008, is one such example of Bhutan's commitment to the effective implementation of the treaty. The project, funded by the Government of Japan, was a regional cooperative project between FAO and the member countries; members of the GCP/RAS/186/JPN project (Bangladesh, India, Malaysia, Philippines, Sri Lanka, Thailand and Vietnam) and new member countries (Bhutan, Cambodia, Indonesia, Lao PDR, Mongolia, Myanmar, Nepal and Pakistan). The duration of the project was for two years, from 2009 to 2011. The main objective of the project was to establish a country driven, Asia wide system that assists the Global Plan of Action (GPA) on PGRFA to support sustainable agricultural development in the Asian region. The project activities are closely linked to and contribute to FAO global efforts to support the implementation, monitoring and updating of the GPA-PGRFA and the preparation of Country's State of PGRFA report.

The expected outputs of the project were:

a) Establishment of a well-developed and functional Asia-wide coordinated National Information Sharing Mechanism (NISM) for enhancing PGRFA information sharing and collaboration in the member country.

b) Documentation and update of the past and current activities related to the 20 GPA-PGRFA priority activity areas in the project member countries, with identification of future needs and priorities.

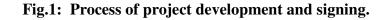
c) Strengthening institutional capacity and collaboration amongst member countries for the conservation and sustainable use of PGRFA, including indigenous PGR.

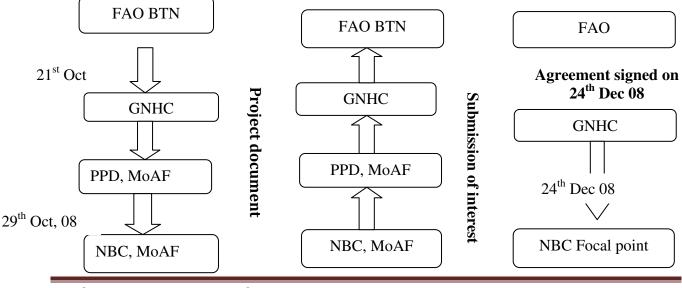
d) Improvement of NISM-GPA computer application.

e) Provision of support to updating the Global Plan of Action.

At a national level, the member countries were to implement one component of the project-Development of National Information Sharing Mechanism for monitoring the GPA for Conservation and Sustainable Utilization of PGRFA. A total budget of USD 25,000.00 was allocated to Bhutan for this component. The objectives for implementation of the above project in Bhutan were:

- 1. To **establish a NISM** on PGRFA and to **share information** related to PGRFA with stakeholders.
- 2. To **enhance coordination** of plans and activities on conservation and sustainable utilization of PGRFA in the country.
- 3. To assist **decision-making** process and priority setting on PGRFA conservation and sustainable utilization in the country.
- 4. To establish a **monitoring framework** for the National Biodiversity Action Plan implementation, particularly in relation to PGRFA, and GPA implementation at the national level.
- 5. To aid in priority setting during the formulation of the third Biodiversity Action Plan, particularly in relation to PGRFA conservation and sustainable utilization and GPA.
- 6. To provide a basis for the preparation of the report on the state of PGRFA in Bhutan and to contribute to the state of world PGRFA report.





Final Report on NISM-GPA Bhutan

Page 2

Chapter 2: Project Implementation Process

Subsequent to the signing of the above project in 2008 and as per the framework of the project agreement, the National Biodiversity Centre (NBC) was designated as the National Focal Point (NFP) for the implementation of the project. Once NBC was designated as the NFP for the project, the Centre developed a work plan for the project in consultation with the Technical Advisor, FAO Regional Office, Bangkok, Thailand, based on the activities identified in the project document towards implementing one component of the project - Development of NISM for monitoring the GPA for Conservation and Sustainable Utilization of PGRFA. The NFP/NBC submitted the work plan in August 2009 and the fund amounting to USD 8100 was released in March 2010. A balance amount of USD 2900 from the allocated budget of USD 11,000 was spent through FAO regional office in Bangkok directly for hiring an international consultant through FAO-Bangkok. The letter of agreement endorsing the budget (USD 14,000.00) and work plan for the 2nd year was signed in January 2011 and funds released in March 2011.

The following activities were identified for implementation at the country level:

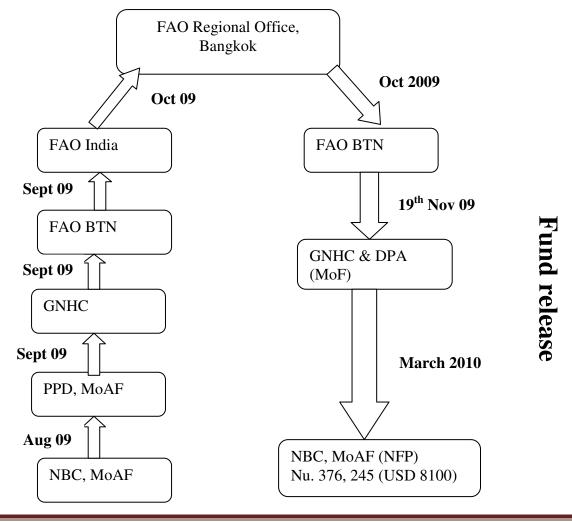
1st year activities as per work plan (Budget USD 8,100 + 2900 for TA input = 11,000)

- 1. Formation of Technical Task Force (TFF) to oversee implementation of the project and convene TC meetings.
- 2. Hiring of a data specialist to assist data entry.
- 3. Procurement of computers and accessories dedicated to the NISM.
- 4. Training of the data manager on NISM software and data input.
- 5. Data entry
- 6. Information sharing on PGRFA through a Biodiversity fair during the celebration of International year of Biodiversity 2010.

2nd year activities as per work plan (USD 14000)

- 1. Gathering information from seven groups of stakeholders
- 2. Data input into the NISM-GPA database
- 3. Development of a webpage for NISM-Bhutan to link up to www.nbc.gov.bt
- 4. Assessment and improvement of quality of database. Technical Taskforce Meeting
- 5. Appraisal by Biodiversity Management Board (subject to schedule of 7th BMB meeting)
- 6. Analysis of PGRFA data including gaps and priorities
- 7. Finalizing information, operationalizing the web page and Report writing.
- 8. Publishing a country report on the state of PGRFA including priorities for the future conservation of PGRFA.

Fig. 2. Flow chart showing the process of work plan development and fund release (1styear)



Final Report on NISM-GPA Bhutan

Page 4

Demo Version, http://www.verydoc.com and http://www.verypdf.com

Work plan

Table 1: Process of fund release for final year activities (2nd year)

Time line	Activity
January 2011	Letter of Agreement for implementation of 3 rd year activities signed
	between GNHC and FAO
March, 2011	Fund released by FAO to GNHC and subsequently to DPA
April, 2011	Fund released by DPA to NBC (NFP)
-	USD 14000/Nu.634,200

2.1 Formation of technical task force

The establishment and sustenance of the NISM on GPA - PGRFA needs the support of a wide range of stakeholders of PGRFA. Therefore, as highlighted in the project work plan, the first activity initiated was the formation of a technical task force (TFF) in 2009, with representation from agencies dealing with different aspects of PGRFA. The following constitute the TFF members:

- Dr. Tashi Y. Dorji, Program Director, NBC, Ministry of Agriculture and Forests (MoAF), Serbithang.
- 2. Mr. Chado Tenzin, FAO Bhutan Representative
- 3. Ms. Kezang Wangmo, ICT Officer, NBC, MoAF, Serbithang
- 4. Ms. Asta Tamang, Dy. Chief Biodiversity Officer, NBC, MoAF, Serbithang
- 5. Mr. Karma Dorji, Dy. Chief Research Officer, Council for RNR Research of Bhutan (CoRRB), MoAF, Thimphu
- 6. Mr. Tenzin Drugyal, Inputs Coordinator, Department of Agriculture (DoA), MoAF, Thimphu
- 7. Mr. Kinley Tshering, Chief Forest Officer, Department of Forests and Park Services (DoFPS), MoAF, Thimphu
- 8. Mr. Karpo Drukpa, Statistical Investigator, Policy and Planning Division (PPD), MoAF
- 9. Mr. Karma C. Nidup, Specialist, National Environment Commission

Other supporting members:

- 1. Mr. Singay Dorji, Deputy Chief Biodiversity Officer, NBC, MoAF, Serbithang
- 2. Mr. Choki Dorji, ICT Technical Associate, NBC, MoAF, Serbithang.

Final Report on NISM-GPA Bhutan

Page 5

2.2 Technical task force and stakeholder consultation meetings and workshops.

The first meeting of the TFF members was held on 22nd December 2009. The objective of the meeting was to acquaint the TFF members on the genesis of the regional project on "Implementation of Global Plan of Action for the Conservation and Sustainable Utilization of Plant Genetic Resources for Food and Agriculture in Asia and the Pacific region" and its relevance to Bhutan in the following context:

- Information documentation
- Development of National Action Plan on PGRFA
- Development of Global Action Plan on PGRFA
- Monitoring progress in implementation of National Action Plan
- Monitoring progress in implementation of Global Action Plan

With technical assistance from Dr. Rakesh Agarwal, NISM expert from National Bureau for Plant Genetic Resources (NBPGR), New Delhi, India, demonstration on the NISM software and its application was also made for the members to expose them to software and its use and potential as an information sharing mechanism.

The meeting also discussed the roles and responsibilities of the NFP and stakeholders and the work plan for the establishment of a NISM. The resolution from the first TFF meeting was that the National Biodiversity Centre as the NFP should take a lead role in data collection and the stakeholders would provide information relevant to them.

Subsequent to the TFF meeting, NBC conducted a series of stakeholder consultation meetings with individual stakeholders through June to August, 2011. The rationale for such small meetings was that individualized meetings were more practical for providing direct hands-on training and exposure to the NISM software while collecting data simultaneously. Such individualized meetings were also as per the recommendation made by the first TFF meeting.

Date	Time	Organization	Remarks
1/6/2011	9.30 a.m – 1.00 pm	DoA, MoAF	Thimphu
"	1.00 – 2.00 pm	Lunch break	I
"	2 .00 -3.00 pm	CoRRB, MoAF	Thimphu
,,	3.00 - 4.00 pm	National Organic	Semtokha, Thimphu
		Program, DoA, MoAF	
	4.00 – 5 p.m	Horticulture division,	Thimphu
		DoA, MoAF	
3/6/2011	9 .00– 11.30 am	National Seed Centre,	Paro
		DoA	
,,	11.30 – 1 .00 pm	Bhutan Alpine Seeds	Paro
"	1.00 – 2.00 pm	Lunch break	
"	2 pm onwards	National Potato	Paro
		Program	
6/6/2011	11.00 am onwards	RDC, Bajo	Bajo, Wangdue
20/8/2011	9.00- 5 p.m	RDC, Wengkhar	Mongar

 Table 2: Time table for individual stakeholder consultation meetings:

In addition to the TFF and stakeholder consultation meetings, a workshop was held for two days in June 2011 (26th to 27th June, 2011) at Paro, as part of an official retreat for thirty three staff members of the National Biodiversity Centre. The objectives of the workshop were:

- I. Exposure to the Global Plan of Action (GPA) for *the Conservation and Sustainable Utilization of Plant Genetic Resources for Food and Agriculture*, along with 20 priority activity areas to monitor GPA.
- II. Education on country's obligations as a party to ITPGRFA of FAO and Convention on Biological Diversity.
- III. Demonstration of the NISM database software and application and its potential as information sharing mechanism.
- IV. Strengthening of data documentation and sharing.

Final Report on NISM-GPA Bhutan

- V. Building capacity of the staff involved in collection, entry and management of data related to PGRFA.
- VI. Validation of information gathered in 2010 from NBC as a Focal Point and also as a Stakeholder.



Staff of NBC/NPF at the NISM workshop from 26th – 27th June 2011, Hotel Zhiwaling, Paro.

2.3: Refresher training for the data manager and data entry personnel.

The ICT officer of the National Biodiversity Centre, who is also the data manager for the project attended the first workshop on basic aspects of the software for NISM-GPA organized by FAO-regional Office in Bangkok from 2nd to 3rd of July, 2009. However, as the workshop was only for two days, which did not provide the adequate skills in using the software, refresher training on the software was conducted from 21st to 25th of December, 2010 with technical assistance from Dr. Rakesh Agarwal of NBPGR, New Delhi, India. Since only one person attended the earlier workshop organized by FAO, this training was provided to all the various stakeholders involved in the project to enable familiarization with the software. The refresher training was also used to carry out real data entry into the common tables, especially the cultivar and organization tables.

2.4: Data collection and entry process

As decided during the first TFF meeting, NBC led the data collection and entry process. The first activity initiated was to enter the data into the common table. Once the common table was filled up, CD for various stakeholders were created. NBC entered the data as a stakeholder as well as the NFP. For the other stakeholders, although CDs were created to enable each stakeholder to do their own data entry, it could not be done as not all stakeholders had data managers and for those who had data managers, they had multiple responsibilities which did not enable them to dedicate their time and effort for NISM data entry within the time limit of the project duration. Therefore, as suggested during the first TFF, NBC took up the responsibility of entering the data into the database. Hence, questionnaires along with the common table from the NISM database was exported into word format and distributed to all other stakeholders to answer. Questionnaires were distributed to the following stakeholders:

- Bhutan Potato Development Program (BPDP), Department of Agriculture (DoA), Ministry of Agriculture and Forests (MoAF), Paro.
- ii. National Seed Centre, DoA, MoAF.
- iii. National Organic Program, DoA, MoAF.
- iv. Horticulture Division, DoA, MoAF.
- v. Department of Agriculture, MoAF.
- vi. Renewable Natural Resource Research and Development Centre, DoA, MoAF, Bajo, Wangdue Phodrang
- vii. Renewable Natural Resource Research and Development Centre, DoA, MoAF, Wengkhar, Mongar.
- viii. Policy and Planning Division, MoAF
- ix. Department of Forests and Park Services.
- x. Council for RNR Research of Bhutan (CoRRB)

The questionnaire was not sent to private seed companies and the National Environment Commission (NEC) due to the limited data available with them regarding the questionnaire. Private seed firms are still in their initial stages of development and mostly engaged in multiplication, packaging and sale of improved cultivars released by the government research

Final Report on NISM-GPA Bhutan

agencies with very little or no data related to GPA indicators. Therefore it was decided that a more effective method would be to collect and enter simultaneously any data they had during the consultation workshop.

Once questionnaires were sent to all the stakeholders, a team from NFP/NBC comprising data manager, project manager for the project and officer in charge of NBC's PGR program visited each stakeholder and held consultation meetings. The team explained the details of the NISM-GPA, clarified doubts on the questionnaire, and also demonstrated the operation of the NISM software. Data from some stakeholders were collected and entered simultaneously during these consultation meetings, while for some stakeholders additional time was provided for further data mining and collation from various sources.

Subsequent to receiving data (both common table and data for the 20 priority activity areas) from all the stakeholders in word format, the data manager at NBC entered all the data for each of them in CDs created for each of the stakeholders. Data (Zip file) from the SHs CD were then imported to the NFP version of NISM-GPA for creation of a national profile. Data provided and updated by the SHs in each table of the common table and 20 priority activity areas were then cross checked by the NPF during the process of data merging. Cross checking was necessary to avoid entry of duplicate records, especially for common table data.

2.5: Data validation, analysis and report writing process

As a validation mechanism for the data and information collected from various stakeholders, a national consultation workshop with participation from all the stakeholders was held from 20th to 21st July, 2011 at NBC conference hall, Serbithang, Thimphu. However, since not all data providers had provided data despite distributing the questionnaire, the workshop was also aimed at collecting data from those stakeholders. Therefore, the workshop provided a forum for both validating and collecting data.

Dr. Rakesh Agarwal of NBPGR, India who was hired from 17th to 24th July 2011 to support NFP/NBC to review, validate and assess the data quality as well as to assist in solving some of the technical problems faced during the data entry and operation of the software, helped in facilitating the validation workshop.

Once the data merging and validation were completed, the set of data from each item of the 20 priority activity areas were exported to Excel file for data analysis. The results of the analysis are used as the basis for the preparation of these reports:

1. Report on the establishment of NISM on the implementation of the GPA for Conservation and Sustainable Utilization of PGRFA in Bhutan.

2. Bhutan's PGRFA status report.



National consultation workshop for data validation, 20th to 21st July, 2011, NBC conference hall.

 Table 3: Agenda for the consultative workshop for developing National Information Sharing

 Mechanism (NISM) on PGRFA

Date: 20th – 21st July, 2011 Venue: NBC conference hall, Serbithang, Thimphu

Day 1 (20th July, 2011)

Time	Program	Stakeholders	Remarks
09.30am	Introduction and status of the	NBC	
	project.		
9.45-10.00 am	Introduction to NISM	Dr. Rakesh Agarwal	
10-10.30 am	Tea/Coffee Break		
10.30 am	Information gathering and validation from DoA and agencies under DoA and CoRRB	Representatives of DoA and agencies under DoA.	NBC will present the current information and representatives from concerned Departments and Organizations will provide additional information/validate.
01.00pm	LUNCH BREAK		
02.00pm to 05.00pm	Continue with information gathering and validation from DoA and agencies under DoA and CoRRB	"	"

Day 2 (21st July, 2011)

Time	Program	Stakehoders	Remarks
09.30am	Introduction and status of the	NBC	
	project		
9.45-10.00 am	Introduction to NISM	Dr. Rakesh Agrawal	
10.30am	Tea/Coffee Break		
10.45am	Information gathering and validation from DoFPS, NEC, PPD, and other relevant agencies	Representatives from NEC, PPD-MoAF, DoFPS and other relevant agencies.	Representatives from concerned Departments and Organizations will provide and validate information where as NBC and Dr. Rakesh will enter into NISM system
01.00pm	LUNCH BREAK		
02.00pm	Continue with Information	"	
to	gathering and validation from		
05.00pm	DFS, NEC, PPD, and other		
	relevant agencies		

Final Report on NISM-GPA Bhutan

S/N	Agency	No. of participants
1	National Seed Centre, DoA, MoAF	1
2	Bhutan Potato Development Program, DoA, MoAF	1
3	Research and Development Centre, DoA, MoAF	1
4	Medicinal and Aromatic Program, Horticulture Division, DoA, MoAF	1
5	Council for RNR Research of Bhutan	1
6	Forestry Resources Development, Division, DoFPS, MoAF	1
7	National Organic Program, DoA, MoAF	1
8	NBC	4
9	FAO Bhutan	1

Table 4: Consultation workshop participant information

2.6 Development of Bhutan NISM website and linkage to WISM and NBC website.

As NISM was initiated as a national information sharing mechanism for PGRFA, it was necessary to share the collated information through the most effective and widely-used medium. Therefore, concurrent to data collection and validation, a website for Bhutan NISM was developed with technical assistance from a private IT firm. However, as it was not economically justifiable to host a stand-alone website for just NISM Bhutan, it was linked as a subset of the National Biodiversity Centre's (NFP) website. Subsequent to developing the website, the finalized version of Bhutan NISM was linked to FAO's World Information Sharing Mechanism (WISM).



Bhutan- NISM web page

Final Report on NISM-GPA Bhutan

Page 13

2.7 Other activities supported by NISM project

2.7.1 Support to attend Global Strategy for Plant Conservation (GSPC) meeting.

In addition to the development of the NISM, the project also provided partial funding support for the project manager to attend GSPC meeting in United States from 5th to 7th July, 2011. The attendance to this GSPC meeting was supported as this provided an opportunity for enhancing the knowledge and understanding on global conservation initiatives and the inter linkage between PGRFA and other global biodiversity conservation and sustainable utilization efforts.

2.7.2. Celebration of International Biodiversity Year and day


The National Biodiversity Center, the NFP for NISM-GPA on PGRFA has the national mandate to coordinate biodiversity conservation initiatives in the country, including promotion of awareness on importance of biodiversity. Therefore, the Centre organized a biodiversity fair to mark the International Biodiversity Year (2010) as well as the international biodiversity day (22nd May, 2010). This fair was used as a platform to educate the general public on the importance of biodiversity, especially the conservation and sustainable use of traditional agro-biodiversity, which is one of the 20 priority activities of GPA. In 2011, public awareness on importance of biodiversity was made through issuance of publications in the national print media on the international biodiversity day (22nd May, 2011).

2.7.3. Support to data analysis and report designing and formatting training.

As it was felt necessary to enhance the capacity of NFP in data analysis and report designing and formatting, a small portion of project fund was utilized to support in-country training in these components.



Biodiversity fair 2010: Promoting public awareness on the importance of PGRFA



Issued in Public Interest by: National Biodiversity Centre, Serbithang, Ministry of Agriculture and Forests.

A sample of public awareness promotion on importance of biodiversity/PGRFA through print media

Final Report on NISM-GPA Bhutan

Part II

Chapter 3: Status of PGRFA database in the country at the start of the project.

Bhutan with its wide ranges of climatic and altitudinal variations within a small distance or area have allowed Bhutanese inhabitants from different ethnic back grounds to grow a variety of crops (BAP, 2009). Further, this relatively difficult terrain with natural isolation of one area from another has allowed the natural selection and localized adaptation of crops and crop relatives. Bhutan's relative isolation from the other parts of the world until very recent has also provided an opportunity for Bhutanese farmers to select and develop their own locally adapted crops and crop varieties, resulting in this wide array of land races and varieties in the country. For example, Bhutan has more than 280 landraces of paddy and more than 80 land races of maize (NBC, 2008) and about 80 species of agricultural crops are expected to occur in the country (BAP, 2009). This diversity is significant for a country with less than 3 % cultivated agriculture land from a total land area of 38,396 km² (LCMP, 2010).

The diversity reported is however based only on the published statistics and from few scattered databases. Therefore, it is possible that this statistic is either underestimating or over estimating the diversity, because not all institutions and agencies working with PGRFA have a comprehensive database maintaining records of the survey and inventory of PGR diversity they have carried out. This drawback was made apparent especially during the NISM data collection process. Except for the National Gene Bank database, no other stakeholders had any formal and electronic database system in place. The records were either kept in manual ledgers or in Excel sheets, which proved very difficult in data mining and collating.

Chapter 4: Current status of PGRFA diversity and programs in the country based on analysis of NISM data base

The country report to FAO International Technical Conference on Plant genetic Resources (Pradhan, 1996) is the only status report of the country's PGR submitted to FAO till now. The report covers the country's overall plant diversity and general conservation measures. However, since that report, Bhutan has embarked on many new conservation programs in the country, including the establishment of the National Biodiversity Centre (NBC) in 1998, with a mandate to coordinate overall biodiversity conservation programs in the country. Since its establishment, the Centre has initiated PGR conservation and development programs, along with a dedicated division to coordinate the activities. This report summarizes the achievements made in PGRFA activities after the first Country report of 1996.

A. In Situ Conservation and Development

Priority Activity Area 1: Surveying and Inventorying Plant Genetic Resources for Food and Agriculture

The National Biodiversity Centre has conducted a major survey and inventory of field crops from 2002-2003. The inventory has covered at least one representative site from all the major Agro-Ecological Zones (AEZ) of the country. The inventory has used qualitative and quantitative survey techniques including individual interviews, village meetings, PGR mapping, and Participatory Rural Appraisal. The results of the survey are published as "Plant Genetic Resources of Bhutan, Vol. 1: Field Crops, 2008". The inventory has identified the following threats to PGRFA diversity in the country:

- I. Displacement of land races by new and genetically uniform cultivars.
- II. Switch from diverse cropping system to few market oriented cash cropping system.
- III. Environmental degradation and destruction of habitats due to urbanization.
- IV. Wild animal damage.
- V. Drought/untimely rain/shortage of irrigation facilities.
- VI. Banning of shifting cultivation.
- VII. Low yield.

Final Report on NISM-GPA Bhutan

- VIII. Land clearing/landslides and habitat loss/soil erosion problem.
 - IX. Shortage of farm labour.
 - X. Change of food habits.

In addition to the above survey and inventory, PGR diversity assessment was also carried out at Biodiversity Use and Conservation in Asia Program (BUCAP) project sites of the country. The project is coordinated by the On-farm Conservation unit under the PGR program of the National Biodiversity Centre (NBC) and is implemented by the RNR Research and Development Centres (RNR-RDCs) and Dzongkhag Agriculture Sector. Table 5 shows the sites of the survey carried out through the BUCAP project. This survey has identified access to improved varieties and change in food habitats as threats to traditional crop varieties. Details of the survey report can be found in the BUCAP project annual reports from NBC. Other SHs- Horticulture Division, RNR-RDCs (Wengkhar and Bajo) have also carried out survey and inventory of horticultural crops are planned from 2012.

Area	District/Dzongkhag
Dramitse	Mongar
Kanglung	Trashigang
Khaling	Trashigang
Geyne	Thimphu
Dopshari	Paro
Goenshari	Punakha
Damji	Gasa
Thedtsho	Wangduephodrang
Samthang	Wangduephodrang
Rukha	Wangduephodrang
Taksha	Wangduephodrang
Silli	Wangduephodrang
Barshong	Sarpang

Table 5: Areas of BUCAP project sites surveyed for PGRFA diversity assessment

Table 6: PGRFA diversity survey and inventory carried out by other agencies of the Ministry of Agriculture and Forests and the areas covered.

Lead agency of the survey	Title of survey/inventory	Name of area surveyed/inventoried	Reference	Description of major findings
Horticulture Division, DoA, MoAF	Survey on Wild Edible Plants	Different parts of Bhutan	Wild Edible Plants and their Traditional Knowledge in Bhutan	
Horticulture Division, DoA, MoAF	Identification of Mandarin in Bhutan by using Morphological Characteristics and AFLP Analysis	Samtse Dzongkhag; Sarpang Dzongkhag; Tsirang Dzongkhag; Dagana Dzongkhag; Trongsa Dzongkhag; Zhemgang Dzongkhag; Mongar Dzongkhag	Identification of Mandarin in Bhutan by using Morphological Characteristics and AFLP Analysis	
Horticulture Division, DoA, MoAF	Phylogenetic relationships of Citrus and its relatives based on rbcL gene sequences	Mongar Dzongkhag; Punakha Dzongkhag; Lhuentse Dzonkhag; Trashi yangtse Dzongkhag; Trashigang Dzongkhag	Phylogenetic relationships of Citrus and its relatives based on rbcL gene sequences	
Renewable Natural Resources Research and Development Centre - Wengkhar	Survey on local pear types available in the region	Pear growing regions in the country	RDC Wengkhar Annual Report 2005-2006	Local pear diversity observed to be grown from 755m asl in the south to as high as 2700m asl in the north. About 11% of the pear fruits were found to be good in size. Majority of the local fruits were either acidic or astringent in nature. Local pears can be profitably employed as rootstock for multiplication of improved cultivars.
Renewable Natural Resources Research and Development Centre - Wengkhar	Survey on Wild Kiwi available in Bhutan	Khaling,Trashigang;Sengor, ;Wengkhar, Mongar;Korila;Phongmey, Trashi gang	RDC Wengkhar Annual Report 2005-2006	Wild kiwi was found in elevation range of 1500- 3000m asl. The plant seems to require lot of sun shine and was observed growing in areas receiving adequate sunshine as in the open road side, open sites in the forest and among small trees and shrubs. The plant was observed to be grown naturally in the cloud forest area with high humidity.

Constraints and comments in carrying out the survey and inventory of PGRFA

The major constraints identified in carrying out the survey and inventory of PGRFA in the country are:

- i. Insufficient funds
- ii. Insufficient number of staff
- iii. Staff without adequate skills such as lack of adequate taxonomic skills

The first PGRFA survey and inventory led by NBC had covered only the grains and legume crops, as such the need for survey of other groups of crops have been identified as a priority. However, development of technical skills of the staff involved, refinement of the survey methodology and fund sourcing are the prerequisites identified before embarking on the second phase survey.

Survey and inventory of indigenous vegetables and fruits, along with characterization (morphological, molecular, phyto-nutrient) of wild fruits and nuts, domestication, conservation and crop development are other priorities identified by Horticulture Division of the Department of Agriculture. Documentation and maintenance of Community Biodiversity Register is also a priority to understand the diversity at community level.

Priority Activity Area 2: Supporting On-Farm Management and Improvement of Plant Genetic Resources for Food and Agriculture

Currently, as per the data collected from NISM stakeholders, there are about 10 programs and projects in place supporting the on-farm management and improvement of PGRFA. Table 7 shows the details of the projects/programs in the country.

Table 7: Programs and projects supporting on-farm management and improvement of PGRFA in the country.

Lead agency	Name of on-farm conservation programme/project	Local farmer community involved	Activities include:	Other activities
National Biodiversity Center	Integrated Livestock and Crop Conservation Program	Farmer's Community of: Chhoekhor,Bumthang; Dechheling,Pema Gatshel; Dungtoe,Samtse; Gakiling,and Sombaykha,Haa; Mendrelgang and Semjong, Tsirang; Nangkor,Zhemgang;	 Pilot sites established in areas of high diversity; Studies on local varieties population structure and dynamics; Assessment of local varieties utilization and management; Socio-economic assessment of PGRFA on- farm management and improvement 	 Seed selection and maintenance Enhancing production through organic farming. Value addition, marketing & income generation. Community empowerment through trainings. Restoration/maintena nce of diversity and enhancing resilience of production system.
National Organic Program	Organic Buckwheat Program	Farmer's Community of: Chhoekhor,Bumthang; Sombaykha,Haa	Seed multiplication and distribution of bred varieties	Value addition and marketing
National Organic Program	Organic Rice Program	Tsirang Farmers; Bumthang farmers	Studies on local varieties population structure and dynamics	value addition and marketing
National Organic Program	Organic Vegetable Program	Samdrup Jongkhar Farmers; Gasa Farmers; Paro farmers; Tsirang Farmers	1.Assessment of local varieties utilization and management; 2.Assessment of improved varieties utilization and management	
Renewable Natural Resources Research and Development Centre - Bajo	Biodiversity Use and Conservation in Asia Program	Farmer's Community: Samthang and Thedtsho,Wangdue Phodrang	3.Characterization and evaluation of local varieties; 4.On-farm breeding; 5.Seed multiplication and distribution of bred varieties; 5.Assessment of local varieties utilization and management	1.Broadeningof genetic base of food crops2.Trainingand empowermentof communityand of food crops3.In situ of food cropsand maize4.PVS on riceand maize5.Training selection 6.Vegetables production and nutrition

Final Report on NISM-GPA Bhutan

Renewable Natural Resources Research and Development Centre (RNR- RDC) Wengkhar	On-farm vegetable seed production program	Samdrup Jongkhar Dzongkhag; Pemagatshel Dzongkhag; Trashiyangtse Dzongkhag; Lhuntse Dzongkhag; Mongar Dzongkhag; Trashigang Dzongkhag	Seed multiplication and distribution of bred varieties	Transfer of knowledge to the farmers on vegetable seed production and maintenance techniques.
RNR-RDC, Wengkhar	Improvement / rejuvenation of local fruits and nuts with improved cultivars through top-working techniques	Samdrupjongkhar Dzongkhag; Pemagatshel Dzongkhag; Trashiyangtse Dzongkhag; Lhuntse Dzongkhag; Mongar Dzongkhag; Trashigang Dzongkhag	Assessment of improved varieties utilization and management	Hands on practice on top-working technique.
RNR-RDC, Wengkhar	Community Based Seed Bank Tshogpa,	Phuntshothang, Samdrup Jongkhar	 Pilot sites established in areas of high diversity; Assessment of farmers' knowledge; Seed multiplication and distribution of bred varieties 	
RNR-RDC, Wengkhar	Community Based Seed Production Group		Seed multiplication and distribution of bred varieties	
RNR-RDC, Wengkhar	Upland Paddy Cultivation Tshogpa	Farmers community of : Decheling and Norbugang, Samdrup Jongkhar. Silambe and Gongdue, Mongar	Seed multiplication and distribution of bred varieties	

On-farm conservation and development programs in the country are fairly integrated into national programs and in some cases supplemented by government fund. There is policy and institutional support for on-farm management of PGRFA in the country. Currently, economic incentives such as support to product diversification, marketing, seed production and distribution services are provided through donor supported projects. Some of the major constraints to on-farm management and improvement of PGRFA are inadequate incentives to farmers, poor quality planting materials, insufficient skills and training, and financial support. Additional limitations pointed out by SHs in on-farm PGRFA management are:

• Famers' illiteracy resulting in difficulty in convincing them about the values of managing diverse PGRFA on-farm;

- Lack of awareness;
- Out crossing resulting in degeneration of the varieties;
- Lack of information on functional component and nutritive value of local germplasm;
- Transition from subsistence agriculture (diverse cropping) to semi commercial or mono cropping culture;
- Undesirable horticultural characteristics of local PGR (low yield, astringency, small size, seediness etc).

Conservation is a long term effort. In order not to negate the momentum the country has gained in on-farm management and improvement of PGRFA, it is imperative that the efforts and support be continued. The future focus of the country identified for successful on-farm management of PGRFA in the country is in the following areas:

- a. Development of national policy on PGRFA.
- b. Institutionalizing and strengthening of on-farm conservation unit at NBC.
- c. Mainstreaming PGRFA into national plans and programs.
- d. Capacity development of the local communities in on-farm management of PGRFA.
- e. Strengthening community seed systems.

Priority Activity Area 3: Assisting Farmers in Disaster Situations to Restore Agricultural Systems

Till date Bhutan has been fortunate that it has not faced any disasters requiring acquisition or reintroduction of germplasm from outside the country. However, as a precautionary measure for such situations, Bhutan is already on its path to establish mechanisms to facilitate rapid acquisition, multiplication, distribution and cultivation of reintroduced germplasm. In addition, NBC has also initiated discussions with the Department of Agriculture to look into the possibilities of setting up a National Seed Reserve within the scope of SAARC Seed Reserve Program. Till date three community based seed banks have already been established; two in the east and one in the south. However, as Bhutan does not have a national action plan to assist farmers to recover and preserve PGRFA following disasters, this need has to be urgently addressed by concerned agencies. Further, currently no assessments have been carried out on seed security in the country. There is a need to identify relevant agencies to conduct seed security assessment to enable formulation of effective measures and interventions to ensure national seed

security. Bhutan also needs to draw agreements with regional and international organizations for rapid acquisition of PGRFA should any disaster befall the country. Further, there is also a need to strengthen the information system and information sharing mechanism on the local seed supply system and germplasms currently available in the national gene bank or in the community seed banks.

Priority Activity Area 4: Promoting *In Situ* Conservation of Crop Wild Relatives and Wild Plants for Food Production

Along with the rich diversity of domesticated crops, Bhutan is considered rich in wild relatives of many crops and wild food plants. Tamang (2003) reports 230 species of Crop Wild Relatives (CWR) belonging to 120 genera under 51 families. The strong and sound conservation policy of Bhutan with more than 50% of the country under a protected area system has led to the conservation of CWR and wild edible plants by default. However comprehensive surveys and inventory of crop wild relatives and wild edible plants and their conservation have not been carried out in the country due to the lack of taxonomic expertise, inadequate staff and lack of funding support. In comparison, in situ conservation of wild food plants fares better than the crop wild relatives. For example, the organic mushroom program promotes in-situ conservation of wild mushroom (e.g Pleurotus ostreatus (Jacq. ex Fr.) P.Kumm.) through the implementation of sustainable management practices and involvement of local communities. Scattered records of wild edible plants are also available. Stronger programs focusing on the comprehensive inventory and survey of both Crop Wild Relatives (CWR) and wild food plants are needed to formulate insitu conservation programs and to strengthen Environmental Impact Assessments (EIA). The need to inventory and survey these important resources has been identified in the National Biodiversity Action Plan (BAP, 2009) and in the National Action Plan for Biodiversity Persistence and Climate Change (NBC, 2010).

B. Ex- Situ Conservation

Priority Activity Area 5: Sustaining Existing Ex Situ Collections

The two major *ex situ* collection methods practiced in Bhutan are field gene bank and seed banks. Field gene banking has been practiced in Bhutan since agriculture development started in the late

Final Report on NISM-GPA Bhutan

sixties to early seventies. Most collections in the field gene banks are of native fruit trees maintained for selection of better quality fruits or to provide scion wood for production of seedlings, while some collections are of improved cultivars. Seed banking with long term storage facility started very recently in Bhutan with the establishment of the National Gene bank at NBC in 2005. Seed banks maintained in other agencies are mostly short to medium term and only for evaluation and maintenance of basic seeds and seed multiplication to supply to commercial seed supplier. Annex I provides the details of *ex situ* collections programs in the country and Annex II provides the details of collections in *ex situ* holdings.

Bhutan currently has little more than 1100 accessions from 45 taxa at the National Genebank within the country, which is a huge achievement from 1996 stage when in-country *ex situ* collection was non-existent. IPGRI had collected 465 accession of 33 taxa in 1981 and IRRI had collected 217 accession of rice from 1976 to 1984 (Pradhan, 1996) which were all held outside Bhutan.

The major constraints expressed by the SHs in implementing *ex-situ* conservation programs in the country are the lack of funding, training and facilities, insufficient staff and equipment. Some have also expressed occurrence of pest and disease and irregular electrical supply as the constraints in implementing *ex situ* conservation programs.

Needs and priorities to sustaining ex situ collections in the country.

- i. Improvement of germplasm quarantine facilities.
- ii. Building capacity in taxonomy, quarantine, characterization, seed storage behavior and equipment maintenance.
- iii. Development of an alternative arrangement to store duplicate accessions.
- iv. Expansion of the current mandates of field gene banks to include conservation concerns.
- *v*. Improvement of PGR documentation and information sharing system.

Priority Activity Area 6: Regenerating Threatened Ex Situ Accessions

Since germplasm collection for *ex situ* conservation started very recently, towards the end of 2005, the priority has been to build up accession. In addition, as most of the accessions in the gene bank are fresh accessions with the oldest collection being only five years old, no regeneration has been carried out except for the on-station multiplication of 'small samples' obtained during germplasm exploration and collection for temperate cereal crops. In addition, when the sample quantity is inadequate and considered threatened, the donor farmers are asked to multiply the seed of target taxon in the target AEZ and provide sufficient quantity of seed to the Gene Bank. However, in order to initiate systematic regeneration, there is a need to improve the genebank monitoring system and develop capacity in regeneration and documentation.

Priority Activity Area 7: Supporting Planned and Targeted Collecting of Plant Genetic Resources for Food and Agriculture

Ex situ collections of PGRFA germplasm are being carried out from different AEZ cross the country. However, the current collection is limited to only grain and legume crops. Annexure 2 shows the details of *ex-situ* collections of PGRFA. Therefore, there is a need to carry out comprehensive exploration and collection of crop diversity, including horticultural crops, wild relatives and rare and endangered species. In addition, building technical capacities, expanding facilities for recalcitrant seeds and sourcing additional funding support are the priorities to enable comprehensive *ex-situ* collection and management of PGRFA.

Priority Activity Area 8: Expanding Ex Situ Conservation Activities

Ex situ conservation of PGRFA with orthodox seeds started in 2005. The current Gene Bank provides facilities for processing and preservation of only the crops with orthodox seeds. There are no facilities for other group of crops with recalcitrant seeds and those crops that require vegetative propagation techniques, emphasizing the need for the establishment of a Cryo Bank and an In-vitro Bank. To enable implementation of up scaled *ex situ* conservation activities, there is a strong need for adequate number of trained staff in this field and funding support.

C. Utilization of Plant Genetic Resources

The utilization of plant genetic resources is very high in Bhutan. About 69 percent of our rural population depends directly on natural resources for their livelihood (NBC, 2010). The National Mushroom Centre has documented more than 90 species of forest mushroom in the country. Several of these species such as *Catherellus cibarius, Clavaria botrytis, Auriculari auricula* are very popular in local cuisine. Many wild plants such as *Elastostema lineolatum, Laportea terminalis, Diplazium esculentum, Cymbidium spp., Dioscorea sp.* and many species of Bamboos and Canes are sources of alternative food for the local communities and are also found in local food markets. From the point of view of *ex situ* collection and utilization, though the accessions in the Gene Bank are minimal and collections are on-going, utilization of accessions from the gene bank has already been initiated. The re-introduction and rehabilitation of germplasm samples from the Gene Bank into the field for some crops like maize and buckwheat are some examples.

Priority Activity Area 9: Expanding the Characterization, Evaluation and Number of Core Collections to Facilitate Use

Out of 43 taxa held in collections by five SHs, most taxa are characterized based only on morphological traits. Except for rice, which has been evaluated for abiotic and biotic stresses to some extent, most taxa are evaluated only for agronomic traits.

Stakeholder	Name of taxon	Name of crop/crop group	Percent accessions characteri		Percent of accessions evaluated				
			Morpho. traits	Mol. Markers	Agro. Traits	Biochem traits	Abiotic stress	Biotic stress	
NBC	Eleusine coracana	Field Crops	0	0	0	0	0	0	
NBC	Amaranthus sp.	Minor crops	0	0	0	0	0	0	
NBC	Hordeum vulgare	Field Crops	0	0	0	0	0	0	
NBC	Phaseolus sp.	Beans/Legumes	0	0	0	0	0	0	
NBC	Zea mays	Maize/Field Crops	0	0	0	0	0	0	
NBC	Brassica campestris var. toria	Mustard/Oil seeds	0	0	0	0	0	0	
NBC	Oryza sativa	Rice/Field Crops	5	0	5	0	5	5	
NBC	Pisum sativum	Green peas/Legumes	0	0	0	0	0	0	
NBC	Glycine max	Soybean/Legumes	0	0	0	0	0	0	
NBC	Vigna sp.	Mung	0	0	0	0	0	0	

Final Report on NISM-GPA Bhutan

Page 27

		bean/Legumes	l			1		
NBC	Triticum aestivum	Wheat/Field Crops	0	0	0	0	0	0
BPDP	Solanum tuberosum	Potato	100					
RNR-RDC- Bajo	Oryza sativa	Rice	10	0	10	0	5	10
Horticulture Division	Citrus reticulata	Mandarin (Local)		0				
RNR-RDC- Wengkhar	Citrus reticulata	Mandarin	60	0	90	0	0	0
RNR-RDC- Wengkhar	Citrus medica	Citron	30		0	0	0	0
RNR-RDC- Wengkhar	Citrus aurantiifolia	Lime	30		0	0	0	0
RNR-RDC- Wengkhar	Citrus ichangensis	Papeda	30		0	0	0	0
RNR-RDC- Wengkhar	Citrus limon	Wild Lemon	30		0	0	0	0
RNR-RDC- Wengkhar	Diospyros sp.	Persimmon	0	0	0	0	0	0
RNR-RDC- Wengkhar	Juglans regia	Walnut	90	0	60	0	0	0
RNR-RDC- Wengkhar	Citrus reticulata	Ponkan Mandarin	70	0	80	0	0	0
RNR-RDC- Wengkhar	Citrus unshiu	Satsuma Mandarin	70	0	80	0	0	0
RNR-RDC- Wengkhar	Citrus reticulata	Tangelo Mandarin hybrids	70	0	80	0	0	0
RNR-RDC- Wengkhar	Citrus reticulata	Common Mandarin	70	0	80	0	0	0
RNR-RDC- Wengkhar	Citrus reticulata	Clemmentine Nules	70	0	80	0	0	0
RNR-RDC- Wengkhar	Citrus limon	Lemon	70	0	80	0	0	0
RNR-RDC- Wengkhar	Citrus sinensis	Orange	70	0	80	0	0	0
RNR-RDC- Wengkhar	Pyrus pyrifolia	Asian Pear	60	0	80	0	0	0
RNR-RDC- Wengkhar	Diospyros kaki	Persimmon	60	0	80	0	0	0
RNR-RDC- Wengkhar	Prunus persica	Peach	50	0	80	0	0	0
RNR-RDC- Wengkhar	Prunus sp.	Plum	50	0	80	0	0	0
RNR-RDC- Wengkhar	Malus domestica	Apple	50	0	80	0	0	0
RNR-RDC- Wengkhar	Olea europaea	Olive	50	0	80	0	0	0
RNR-RDC- Wengkhar	Prunus cerasus	Cherry	50	0	80	0	0	0
RNR-RDC- Wengkhar	Vitis vinifera	Grapes	50	0	80	0	0	0
RNR-RDC- Wengkhar	Actinidia chinensis	Kiwifruit	50	0	80	0	0	0

Final Report on NISM-GPA Bhutan

Page 28

RNR-RDC- Wengkhar	Persea americana	Avocado	20	0	50	0	0	0
RNR-RDC- Wengkhar	Mangifera indica	Mango	60	0	60	0	0	0
RNR-RDC- Wengkhar	Juglans regia	Walnut	50	0	70	0	0	0
RNR-RDC- Wengkhar	Castanea sp.	Chesnut	40	0	60	0	0	0
RNR-RDC- Wengkhar	Corylus avellana	Hazelnut	50	0	60	0	0	0
RNR-RDC- Wengkhar	Brassica oleracea var. botrytis	Cauliflower	100	0	100	0	0	0
RNR-RDC- Wengkhar	Brassica juncea	Mustard Green	100	0	100	0	0	0
RNR-RDC- Wengkhar	Daucus carota	Carrot	100	0	100	0	0	0
RNR-RDC- Wengkhar	Capsicum annuum	chilli	100	0	100	0	0	0
RNR-RDC- Wengkhar	Cucurbita maxima	Pumpkin	100	0	100	0	0	0
RNR-RDC- Wengkhar	Citrus paradisi	Wild Grapefruit	30		0	0	0	0
RNR-RDC- Wengkhar	Poncirus trifoliata	Citrus Rootstocks	70	0	80	0	0	0
RNR-RDC- Wengkhar	Fortunella japonica	Kumquat						
RNR-RDC- Wengkhar	Citrus maxima	Pomelo						

In terms of technical capacity in characterization and evaluation, only two SHs and the NFP have some capacity in morphological characterization and evaluation for agronomic traits. Except for one staff of the NFP who has basic knowledge on molecular characterization, none of the SHs have capacity to perform molecular characterization. This emphasizes the need for enhancement of technical capacity to perform characterization and evaluation for various traits. There is also a need to establish a central/common laboratory facility for molecular characterization to assess and quantify genetic diversity at molecular level. As the Genebank is new, the accessions are limited in number because of which development of core collections are yet to be initiated in the country. The Horticulture Division has also indicated the need for support in expanding characterization, evaluation and development of core collection for Citrus and other horticultural crops.

Some of the constraints reported in the characterization and evaluation of germplasm are the insufficient number and inadequate skills of the staff and lack of financial support.

Final Report on NISM-GPA Bhutan

Priority Activity Area 10: Increasing Genetic Enhancement and Base-Broadening Efforts

All four SHs who responded had indicated that their capabilities to perform breeding were declining. Annex 3 shows the plant breeding programs reported by SHs. Four genetic enhancement programs are reported. Genetic enhancement of rice was carried out through introgression for specific traits and for pear, walnut and persimmon, top working for population improvement was conducted. PVS is also under way in rice in some of the BUCAP project sites for broadening the genetic base.

Breeding is the mandate of research centers in the country and the priorities are to genetically improve the existing local materials so that they become more productive (high yields), resistant to prevailing pests and disease and tolerant to abiotic stress such as cold and drought. Since the capability to perform breeding is declining in general, there is a need for more collaboration with CGIAR centers and regional research centers for developing and exchanging expertise, as well as in germplasm exchange.

Needs and priorities in genetic enhancement and base-broadening efforts:

- PVS and PPB needs to be upscaled to link famers and researchers to enhance/ broaden genetic base and utilization of locally adapted traditional varieties and improve their traits as per the felt need of the farmers.
- Capacity building in PVS and PPB.

Priority Activity Area 11: Promoting Sustainable Agriculture through Diversification of Crop Production and Broader Diversity in Crops.

Five SHs are involved in implementing/coordinating programs and projects related to assessment or improvement of diversity within and amongst crops or crop production systems to promote sustainable agriculture. Three grain crops and other horticultural crops, including mushroom are the taxa involved in these projects. Increasing intra-specific diversity and increasing diversity in agricultural systems are the two most prominent issues addressed by these programs and projects. The incentive mechanisms to promote crop diversification include supply of locally adapted

seeds, training on improved agronomic practices to enhance production, product development and diversification, supply of product processing equipment, and marketing.

Major constraints listed by SHs in diversification of crops and crop production systems are:

- i. Marketing/commercial obstacles;
- i. Obstacles to officially released heterogenic material as cultivars;
- ii. Manpower and financial shortage;
- iii. Transition from subsistence farming (diversity in farming) to semi -commercial or mono cropping culture;
- iv. Limited access to germplasm;
- v. Lack of scientific evidences (R&D) to support traditional knowledge on nutritive properties of traditional PGRFA.
- vi. Lack of value addition/processing facilities for traditional PGRFA for product development, product diversification and marketing.
- vii. Lack of technical capacity to assess ecosystem services of sustainable/diversity rich agriculture system versus monocropping/modern agriculture.
- viii. Lack of adequate research on production economy of diversity- rich agriculture systems/organic agriculture versus modern agriculture.

SH	Name of programme/project/activity	Name of taxon	Name of crop	Topics covered
NBC	<i>In-situ</i> /On-farm Conservation Program, Agro-Biodiversity Conservation & Utilization Program	Oryza sativa	Rice	1.Increasingintra-specificdiversity in crops;2.Assessing/monitoringdiversityinagriculturalsystems;3.Increasingdiversityinagriculturalsystems
NBC	<i>In-situ</i> /On-farm Conservation Program, Agro-Biodiversity Conservation & Utilization Program	Zea mays	Maize	1.Increasingintra-specificdiversity in crops;2.Assessing/monitoringdiversityin agriculturalsystems;3.Increasingdiversityin agricultural systems;4.Participatorydiversitymethods applied

Table 9: Programme/project/activity related to assessment or improvement of diversity within and among crops or crop production

Final Report on NISM-GPA Bhutan

Page 31

NBC	<i>In-situ</i> /On-farm Conservation Program, Agro-Biodiversity Conservation & Utilization Program	Fagopyron esculentum	Buckwheat	 Assessing/monitoring intra- specific diversity in crops; Increasing intra-specific diversity in crops; Assessing/monitoring diversity in agricultural systems; Increasing diversity in agricultural systems; Participatory diversity methods applied
NOP	Organic Vegetable Program	Solanum tuberosum	Potato	Increasing diversity in agricultural systems
NOP	Organic Vegetable Program	Asparagus officinalis	Asparagus	Increasing diversity in agricultural systems
NOP	Organic Vegetable Program	Capsicum annuum	Chilli	Increasing diversity in agricultural systems
NOP	Organic Vegetable Program	Brassica oleracea	Broccoli	Increasing diversity in agricultural systems
NOP	Organic Vegetable Program	Zingiber officinale	Ginger	Increasing diversity in agricultural systems
NOP	Organic Mushroom Program	Pleurotus ostreatus (jacq.P.Kumm)	Straw mushroom	Increasing diversity in agricultural systems
BPDP	Potato Development Program	Solanum tuberosum	Potato	1.Increasingintra-specificdiversity in crops;2.Increasingdiversityinagricultural systems
RNR- RDC, Bajo	Rice breeding	Oryza sativa	Rice	1.Increasingintra-specificdiversity in crops;2.Increasingdiversityinagricultural systems
RNR- RDC, Bajo	Maize Development Program	Zea mays	maize	1.Increasingintra-specificdiversity in crops;2.Increasingdiversityinagricultural systems
RNR- RDC, Wengkhar	Research Outreach Program		Fruits and Vegetables	1.Assessing/monitoring diversity in agricultural systems;2.Increasing agricultural systems

The diverse topography, micro-environment and agro-ecological zones of Bhutan requires farmers to grow diverse crops. This provides an opportunity to promote on-farm conservation and management of this diversity. However, for farmers to continue maintaining this diversity there are priorities and needs to be addressed, some of which are listed below:

• Create an enabling policy environment to support diversification of crops and agriculture system.

- Promote utilization of local diversity through value additions, product development and diversification.
- Improve market accessibility and marketing.
- Promote farmers organization/groups for product diversification and marketing.
- Promote awareness amongst consumers through different forms of media (Print, biodiversity and food fairs, TV shows in Dzongkha and English) on the importance of local crops and their significance.
- Make information on collected germplasm accessions accessible to researchers, extension officers and farmers to promote utilization of *ex-situ* conserved materials.
- Promote seed exchange by providing different forums e.g: biodiversity fairs.
- Improve informal/farmers' seed system.
- Research and training support in PVS/PPB/GXE experiments.

Priority Activity Area 12: Promoting Development and Commercialization of Under-Utilized Crops and Species

17 under-utilized taxa are identified in the country, out of which nine are identified as medium priority for development and sustainable use. There are four on-going projects for development and commercialization of three taxa, viz: *Fagopyrum esculentum, Pyrus communis* and *Juglans regia*. Although there are some on-going post harvest and marketing activities for some taxa, other activities such as mapping geographical distribution, characterization/evaluation, multiplication of seed/planting materials and development of a documentation system are only at the planning stage for most of the taxa. However, development and commercialization of under-utilized crops are included in the Biodiversity Action Plan and Draft Food and Nutrition Security Policy of Bhutan, indicating strong policy support in the country.

Some of the constraints faced in promoting development and commercialization of under-utilized crops and species are:

- i. Insufficient number of staff
- ii. Lack of sufficient skills in product development and diversification
- iii. Low yield and low volume of production to meet the economy of scale
- iv. Shortage of man power in the field
- v. Lack of expertise in product diversification

Final Report on NISM-GPA Bhutan

Page 33

Priorities and needs to promote development and utilization of under-utilized crops and crop species

- 1. Exploration and collection of diverse under-utilized crop and crop species
- 2. Building technical capacity in value addition, characterization and evaluation
- 3. Setting up of small agro-industries/explore private firms to promote product development and diversification.

Priority Activity Area 13: Supporting Seed Production and Distribution

The National Seed Centre (NSC) is the main SH involved in seed production and distribution of all released crop varieties in the country. Other SHs are involved with seed production and distribution of only specific crop groups related to their mandates. Annexure 4 shows the details of the programs/projects/activities related to seed production and distribution in the country. In terms of legal requirement for variety registration, all crops are required to follow the standard procedure of varietal evaluation and registration. Distinctness, Uniformity and Stability (DUS) and Value for Cultivation and Use (VCU) are the criteria used for registration. Council for RNR Research of Bhutan (CoRRB) with technical support and guidance from Technology Release Committee (TRC) of the MoAF is responsible for variety registration in the country.

Major constraints in the country in making seeds of new varieties available in the market are:

- i. Availability and cost of required production inputs;
- ii. Distance to seed supplier;
- iii. Inadequate seed distribution systems;
- iv. Inadequate seed production systems;
- v. Availability of basic/foundation seed;
- vi. Insufficient availability of commercial seed;
- vii. Insufficient availability of disease-free planting material;
- viii. Insufficient availability of registered/certified seed;
- ix. Low seed physical purity;

- x. Poor seed germinability;
- xi. Poor seed storage facilities;
- xii. Seed price too high as compared to commodity price.

Despite the mechanism in place to support local seed growers associations, the seed sector in Bhutan is under-developed, because of which farmers face the problems of getting timely and affordable seeds and planting materials. Government supports promotion of local varieties but there are no firms multiplying and supplying seeds of local varieties. As seen in annexure 5, most of the varieties registered and supplied are of improved varieties. More than fifty percent of the area under rice, wheat and maize and 100% under potato and cardamom cultivation are with modern varieties.

In Bhutan about 98% of the seeds used by our farmers are informal seeds or seeds of traditional crop varieties maintained by the farmers themselves. Therefore, in a way, our farmers are seed secure and not controlled by externalities that is being confronted by farmers in other regions. However, the seed quality is one of the major constraints of the informal seed system. Therefore, there is a need for intervention to improve both the informal and the formal seed systems in the country.

Priority Activity Area 14: Developing New Markets for Local Varieties and 'Diversity-Rich' Products

Policy documents such as Economic Development Policy of Bhutan 2010, Cooperative Act of Bhutan 2009, and National Organic Program Strategy (Draft) support the development of new markets for local varieties and product diversification. However, since these policy documents and strategies are still at an initial stage, only attempts such as promotion of organic farming, Biodiversity fairs/Food fairs, and formation and strengthening of farmers' groups to link scattered productions are under way. Value addition and processing are initiated in rice, maize and buck wheat while the National Organic Program has initiated packaging and marketing of organic vegetables in Gasa and Bumthang on a small scale.

Major constraints to up scaling these initiatives include:

- i. Emphasis on modern cultivars of staple crops.
- ii. Lack of financial support and trained personnel.

- iii. Industrial processing limitations.
- iv. Insufficient seed or planting material.
- v. Lack of consumer demand.
- vi. Inconsistent volume of production.
- vii. Lack of linkage between producer and consumer.
- viii. High transportation costs.
- ix. Lack of awareness on the importance of local varieties (eg: health benefits, culinary, local adaptation, etc).
- x. Shortage of man power in the field.
- xi. Lack of expertise in product diversification.

In addition to product development and marketing, other opportunities such as development of agro-based tourism and health food industry exists in the country to promote sustainable utilization of the local crops and crop varieties. However, to enable realization of these opportunities, regional and international support are required in capacity development in product diversification and value addition; setting up small scale agro-industries; formation of farmers groups and cooperatives; awareness raising and education and in germplasm exchange.

D. Institutions and Capacity building

Priority Activity Area 15: Building Strong National Programmes

The National Biodiversity Centre (NBC) established in 1998, is the national agency responsible for coordinating and facilitating PGRFA activities in the country. The Biodiversity Management Board, which constitute of representatives from various agencies under the Ministry of Agriculture and Forests, Health, Education, Economic Affairs and National Environment Commission provides policy level guidance and oversight to NBC. The programs of NBC are also guided by the Biodiversity Action Plan (s) and the Biodiversity Act of Bhutan 2003, enacted to regulate access to genetic resources in the country. The Agro biodiversity Conservation and Utilization program under NBC takes the lead role in coordinating and facilitating PGRFA activities in the country. The other participating stakeholders include various agencies under Department of Agriculture (DoA), Dzongkhag and Geog Agriculture Sectors, Council of RNR

Final Report on NISM-GPA Bhutan

Research of Bhutan (CORRB), Department of Forests and Park Services (DoFPS), Department of Agriculture Marketing and Cooperatives (DAMC), Local Government and the farming communities.

Bhutan is party to the Convention on Biological Diversity (CBD) and the International Treaty on Plant Genetic Resources for Food and Agriculture (ITPGRFA). The NBC is the implementing agency for CBD and focal point for the ITPGRFA. Therefore, Centre has endeavored to address most of the GPA activities. However, due to the disproportion in the number of professionals involved and the increasing PGRFA mandates, programs and activities, the need for strengthening capacity in terms of infrastructure, human resources, technical expertise and financial support are crucial to strengthen national PGRFA program in the country.

Priority Activity Area 16: Promoting Networks for Plant Genetic Resources for Food and Agriculture

Bhutan is a member of the South Asia Network of Plant Genetic Resources (SANPGR) and collaborates with South East Asia Regional Initiatives for Community Empowerment (SEARICE) in implementing BUCAP projects, which focuses in on-farm conservation of PGRFA and supports community seed systems. Bhutan supports participation in the network activities by providing institutional infrastructure to implement joint activities, organization and hosting of network meetings and providing information management support. Currently, there is only one active network project, implemented in collaboration with SEARICE. By being a member of such a network, Bhutan has gained benefits such as transfer of technology; increased stakeholder participation; access to financial resources; exchange of technical expertise; training for national scientists; exchange of information and increased awareness of PGRFA. SHs like Bhutan Potato Development Program (BPDP) and National Seed Centre (NSC) who do not have any current collaboration with PGRFA network have also expressed their interest in joining the network and in promoting active collaboration specific to their area of activity. However, lack of financial resources, difficulty in finding suitable partner for networking, and lack of clarity in benefits of participating in network are some of the constraints faced by the country in promoting networking in PGRFA.

Priority Activity Area 17: Constructing Comprehensive Information Systems for Plant Genetic Resources for Food and Agriculture

Bhutan currently does not have standardized data management and information system between and amongst different organizations working on PGRFA. Different organizations maintain their data in their own isolated way, for example, either by storing them in MS spread sheet or in physical stock ledgers. The National Genebank Information System is the only computerized PGRFA information system in the country, documenting and maintaining data using MS Access based program. As 30 to 60% of the SHs have computers and access to internet, there is an opportunity to develop a standardized PGR information system in the country. Many SHs have also expressed their need and interest in developing information system to manage their data. However, prior to the development and standardization of PGR information system in the country, there is a need to strengthen technical capacity of the staff involved in data and information system. Lack of technical expertise in PGR data management and dedicated staff for PGR data management are some of the constraints to the development of PGR information system. In addition to building capacity in information systems, there is also a need to build analytical/statistical skill of technical staff involved in PGR data management to optimize the utilization of the data. The compatibility and applicability of GRIN-Global that will be made available to all Gene Banks through Bioversity International is also an issue.

Priority Activity Area 18: Developing Monitoring and Early Warning Systems for Loss of Plant Genetic Resources for Food and Agriculture

Bhutan recognizes the threat of genetic erosion and genetic vulnerability and the need to assess them. There is a mechanism in place to assess genetic erosion for both *in situ* and *ex situ* collection. Field surveys and inventories, gene bank monitoring and monitoring of reports of land use changes are the mechanisms used for monitoring genetic erosion in the country. However, lack of skilled personnel, appropriate technology and financial resources have limited the development of a quantitative monitoring mechanism and early warning system for loss of PGRFA. The linkage between the genetic erosion and the causes also needs to be studied to develop appropriate interventions. Moreover, the concept of early warning system on the loss of

PGRFA being new to Bhutan, there is a strong need to propound this concept and concurrently develop capacity to institute such a system. Monitoring and early warning systems for loss of PGRFA is crucial from the seed security perspective. Currently 98% of the seed needs are met from the informal or farmers' seeds and formal seeds accounts to only 2% of the total seed system. Therefore, loss of any indigenous crops and their varieties is likely to cause many adverse effects on the seed system as well as on the food, landscape, social and ecological systems as a whole. Development of such a system is also crucial in this era of accelerated development which is further exacerbated by impacts of climate change.

Priority Activity Area 19: Expanding and Improving Education and Training

Till date a total of 77 staff personnel have been trained through six training programs addressing most of the GPA areas (Table 10).

SH	Training course	GPA activity areas addressed	No. part.	of
NBC Training of the Trainers on PGR Conservation and Sustainable Agriculture		 Surveying and Inventorying PGRFA; Supporting On-Farm Management and Improvement of PGRFA; Supporting Planned and Targeted Collecting of PGRFA; Promoting Development and Commercialization of Under-Utilized Crops and Species; Supporting Seed Production and Distribution; Developing New Markets for Local Varieties and 'Diversity-Rich' Products; Building Strong National Programmes; Expanding and Improving Education and Training; Promoting Public Awareness of the Value of PGRFA Conservation and Use 	22 d	
NBC	Training on PGR Conservation and Sustainable Use	 Surveying and Inventorying PGRFA; Supporting On-Farm Management and Improvement of PGRFA; Supporting Planned and Targeted Collecting of PGRFA; Promoting Sustainable Agriculture through Diversification of Crop Production and Broader Diversity in Crops; Supporting Seed Production and Distribution; Expanding and Improving Education and Training; Promoting Public Awareness of the Value of PGRFA Conservation and Use 	22	
NBC	Training of Trainers on Maize Conservation, Breeding and Management	 1.4. Agro-ecological and ecoregional surveying; 1.5. Indigenous knowledge; 9.1. Germplasm characterization and/or evaluation; 9.2. On-farm evaluation; 10.1. Plant breeding; 11. Promoting Sustainable Agriculture through Diversification of Crop Production and Broader Diversity in Crops; 13. Supporting Seed Production and Distribution; 19. Expanding and Improving Education and Training 		

Final Report on NISM-GPA Bhutan

Page 39

NBC	Organic Seed Production and Post Harvest technology	13. Supporting Seed Production and Distribution	1
RNR-	Rice Germplasm	1. Surveying and Inventorying PGRFA;	30
RDC,	Collection training	8. Expanding Ex Situ Conservation Activities	
Bajo			
RNR-	Vegetable seed	13. Supporting Seed Production and Distribution	2
RDC,	production techniques		
Wengkhar			

Currently, education and training on PGRFA is not incorporated in the formal education curricula. Therefore, this limits the opportunity to expand PGRFA education and training in the country. Further, lack of trained personnel in the country to provide training, inadequate financial resources, and paucity of resource materials have also aggravated the situation. There is also no adequate training program available in the regions. Therefore, SHs have indicated the need to incorporate PGRFA trainings in the university curricula, especially in the curricula of the College of Natural Resources (CNR) of Bhutan or to identify and strengthen some national agencies to provide specialized training in PGRFA. SHs have also recommended setting up a network of regional and national expertise with curriculum vitae to enable countries to access their expertise. The following are the training prioritized by the SH.

Stakeholder	Training topic	Training available at:	not
NSC	Vegetable seed production	National level	
NSC	Fruit plant production technique	at National level	
RNR-RDC-Bajo	Participatory Plant Breeding	at National level	
RNR-RDC-Bajo	Taxonomy of food crops	at National level	
RNR-RDC-Bajo	Exploration and Survey of Crop wild relatives	at National level	
Horticulture	Molecular and Morphological characterization	at National level	
Division			
RNR-RDC,	Breeding	at National level	
Wengkhar			
RNR-RDC,	Surveying and inventorying PGRFA	at National level	
Wengkhar			
CoRRB	Monitoring and evaluation of PGRFA	at National level	
CoRRB	Advanced technologies to enhance sustainable production	at National level	
	and use of PGRFA		
CoRRB	PGRFA database development and data management	at National level	
NBC	Surveying and inventorying PGRFA	at National level	
NBC	Spatial analysis and mapping of genetic resources using	NBC	
	GIS program		
NBC	PVS and value addition	at National level	

 Table 11: Priority trainings in PGRFA

Final Report on NISM-GPA Bhutan

NBC	Exploration and Collecting of Plant Genetic Resources particularly CWR and Horticultural crops	at National level
NBC	Taxonomy of legumes and Crop Wild Relatives	at National level
NBC	Germplasm quarantine	NBC
NBC	In Situ Conservation of Crop Wild Relatives	at National level
NBC	Characterization, Evaluation and development of core collection	at National level
NBC	Statistical analysis of PGRFAdata	at National level
NBC	<i>Ex-situ</i> conservation of horticultural crops	NBC
NBC	PGRFA database maintenance	NBC
NBC	PGRFA Monitoring and development of Early Warning Systems	at National level
NBC	Genetic erosion and genetic drift assessment	NBC
NBC	Field Gene Bank Management	At National level
NBC	Cryo and In-vitro preservation	NBC
NBC	Gene Bank equipment maintenance	NBC

Priority Activity Area 20: Promoting Public Awareness of the Value of Plant Genetic Resources for Food and Agriculture Conservation and Use

Since the institutionalization of PGR program in the country and establishment of NBC in 1998, concerted efforts have been made in promoting awareness on the value of diverse PGRFA as a foundation for promoting sustainable agriculture and food security. The NBC has been successful in garnering support from many agencies such as the Dzongkhag Agriculture Sector/Agriculture Extension officials and RNR-RDC in promoting public awareness at the community level. The Centre continues to enhance public awareness every year by using different tools such as meetings, village gatherings, students' visits to NBC facilities, seminars, brochures, leaflets, posters, biodiversity fairs, food fairs, etc. RNR conferences and sectoral workshops are also used as opportunities to sensitize stakeholders and the public at large on issues related to PGRFA.

The NBC received initial support from Bioversity International (the then IPGRI) in 1999 for promoting public awareness on the value of PGRFA and currently, the Centre receives support for these activities under the BUCAP project (under the SEARICE network) and UNDP-GEF funded Integrated Livestock and Crop Conservation Project (ILCCP).

Even though awareness on the value of PGRFA has advanced compared to a decade ago, it is still inadequate. This could be due to limited coordinated and complementary activities and lack of integration of PGRFA education into school and university curricula in the country. The role

Final Report on NISM-GPA Bhutan

of NGOs has also been very minimal with the exception of one national NGO, the Tarayana Foundation, which has some activities that involve the utilization of PGRFA and thereby promote awareness to some extent. Otherwise there are no national NGOs involved in promoting public education on PGRFA. The situation is further aggravated by common constraints such as insufficient manpower, inadequate funds and lack of skills and knowledge in conducting public awareness programs.

The need to enhance public awareness on the value of maintaining diverse PGRFA is becoming more critical because of the emerging threats to PGRFA such as replacement by improved cultivars with uniform genetic base, dwindling farm labour in managing diverse agriculture systems, land use change, etc. Since genetic diversity serves as an insurance against the impacts of climate change on agriculture as well as food security, raising public awareness on the value of PGRFA from this angle is yet another important issue that needs to be addressed.

The lack of public education and the need to raise it through the development of public education materials and use of diverse media such as national TV and radio, targeting different groups of people are acknowledged and recommended by many SHs.

Chapter 5: Constraints in project implementation.

Bhutan started the process of NISM-GPA implementation through formation of TFF towards the end of 2009. The preparatory activities such as procurement of equipments, identification of SHs, awareness raising on PGRFA and GPA, familiarization with the database and collection and documentation of easily accessible data were implemented from March through December 2010. The major portion of the project activity, data collection and documentation from all SHS, data validation, merging, analysis, etc could be implemented only during the 2nd year, after the release of funds in April, 2011.

The following are some of the constraints faced in the implementation of the project:

- Most of the data on PGR from SHs as well as NFP were not in electronic format which had to be digitized and this activity took time.
- Lack of man power and skill.
 - i. No SH had a dedicated staff for PGR data management. Further, all representative of SH had their own normal workload, which did not give adequate time even to collate data and provide it to NFP. Therefore, all data had to be entered by NFP's data manager.
 - ii. Many SH could not provide data to the NFP because of lack of time and communication as most SHs did not understand the concept and importance of NISM-GPA. Therefore, the picture of PGRFA status in the country is still incomplete.
 - iii. There was no adequate time to provide trainings to SHs on the use of NISM software. Further, since there was no dedicated staff for data management within all SHs, training was not feasible.
- The data manager of NFP was not exposed or trained in PGR issues, therefore independent data encoding and entry was not feasible.
- The training provided to the data manager by the regional office in Thailand was not adequate as training duration was too short and was provided only to one person while data is held by many organizations.
- Inadequate technical back stopping from the NISM experts. For example, the regional expert on NISM, Dr. Rakesh Agarwal had a very tight schedule because of which he

Final Report on NISM-GPA Bhutan

Page 43

could not be hired on time to assist in solving some of the problems NFP faced in understanding and using the software as well as in data encoding. Therefore, this delayed the whole process of data collection and analysis.

 Change in project management- The project at the initial phase was managed by the manager of the PGR program of NFP. However, as the manager had many other responsibilities, the responsibility of NISM project management was transferred to Biodiversity Information Management Section (BIMS). Since the manager of BIMS was new to this whole concept of NIMS-GPA on PGRFA, it took time for the manager to fully comprehend the project and its activities. Further, the BIMS manager also had other responsibilities because of which the NISM activities could not be implemented with hundred percent time allocation.

Chapter 6: Conclusion and way forward

The picture of current PGRFA activities in the country is incomplete because of the above mentioned constraints in project implementation. However, as this is only the first attempt in the country in developing such a system where all PGRFA data would be available from one source, Bhutan is confident that it can move forward in developing and improving the system. However, to accelerate and facilitate development of a comprehensive and complete NISM on PGRFA for Bhutan, the following actions need to be taken:

- Longer trainings for data mangers of NFP and SHs.
- Dedicated staff for data management for all SHs.
- A standardized PGR database for all SHs, along with facilities such as dedicated computers for PGR database.
- More exposure and workshops for PGR researchers and program manager on GPA for Conservation and Sustainable Utilization of PGRFA, as well as on the importance of maintaining and sharing information.

Since this project was the first attempt, the NISM data base could not be institutionalized within the SHs' normal programs. Therefore, in order to integrate the NISM database and the activities needed in populating and maintaining the database, the above mentioned actions must be implemented for which support is required. Further, as indicated above, there is a real necessity for enhancing the awareness on the GPA – PGRFA and the use and importance of an information sharing mechanism. As a national sustenance effort in maintaining and updating the NIMS on PGRFA, the NFP would continue to collect data from SHs on annual basis and integrate the NISM activities into the normal work program of the National Biodiversity Information Section of NFP/NBC.

References

- 1. National Biodiversity Centre (NBC), Ministry of Agriculture and Forests, 2008. Plant Genetic Resources of Bhutan, Vol. I: Field Crops.
- 2. National Biodiversity Centre (NBC), Ministry of Agriculture and Forests, 2010. National Action Plan on Biodiversity persistence and climate change.
- 3. Biodiversity Action Plan (BAP), 2009. Ministry of Agriculture, Royal Government of Bhutan.
- 4. Bhutan Land Cover Assessment (LCMP), 2010, Technical Report, National Soil Service Centre & Policy and Planning Division, Ministry of Agriculture and Forests, Bhutan
- 5. Pradhan, P. 2006. Bhutan: Country Report to the International technical Conference on Plant Genetic Resources, Leipzig.
- 6. Tamang, A. M.2003. Conservation Action Planning for Food Crop Wild Relative of Bhutan, *M.Sc thesis*.

Annexure 1: Programme/project/activity relating to sustaining ex situ collection.

Stakeholder	Ex situ conservation programme/project/activity	Type of activity	Other activity type	Number of professionals involved
National Biodiversity Center	Agrobiodiversity Conservation Project	Seed genebank (long term collections); Seed genebank (medium term collections); Seed genebank (short term collections); Botanical garden		5
Bhutan Potato Development Program	Potato Seed Production	In vitro conservation	Field Assessment and Multiplication	8
RNR-RDC- Wengkhar	Field genebank of local citrus cultivars collected from citrus growing region in Bhutan	Field genebank	Germplasm collection, Evaluation and selection of better quality fruits, Source of scion wood for production of seedlings	5
RNR-RDC- Wengkhar	Evaluation and germplasm collection of wild citrus species and its relatives.	Field genebank		1
RNR-RDC- Wengkhar	Evaluation and germplasm collection of wild persimmon species	Field genebank	To study the graft compatibility with the improved cultivars	5
RNR-RDC- Wengkhar	Germplasm collection of local soft-shell walnut selections	Field genebank	Source of scion wood for seedling production	2
RNR-RDC- Wengkhar	Evaluation and germplasm collection of Exotic citrus cultivar	Field genebank	Germplasm collection, Evaluation and selection of better quality fruits, Source of scion wood for production of seedlings	5
RNR-RDC- Wengkhar	Evaluation and germplasm collection of Asian pears	Field genebank	Germplasm collection, Evaluation and selection of better quality fruits, Source of scion wood for production of seedlings	4
RNR-RDC- Wengkhar	Evaluation and germplasm collection of Persimmon	Field genebank	Germplasm collection, Evaluation and selection of better quality fruits, Source of scion wood for production of seedlings	4

RNR-RDC- Wengkhar	Evaluation and germplasm collection of peach, plum, apricot, loquat, apple, olive, grapes, cherry,kiwifruit	Field genebank	Germplasm collection, Evaluation and selection of better quality fruits, Source of scion wood for production of seedlings	3
RNR-RDC- Wengkhar	Evaluation and germplasm collection of Avocado	Field genebank	Germplasm collection, Evaluation and selection of better quality fruits, Source of scion wood for production of seedlings	1
RNR-RDC- Wengkhar	Evaluation and germplasm collection of Mango	Field genebank	Germplasm collection, Evaluation and selection of better quality fruits, Source of scion wood for production of seedlings	1
RNR-RDC- Wengkhar	Evaluation and germplasm collection of Exotic walnut varieties	Field genebank	Germplasm collection, Evaluation and selection of better quality fruits, Source of scion wood for production of seedlings	2
RNR-RDC- Wengkhar	Evaluation and germplasm collection of Chestnut	Field genebank	Germplasm collection, Evaluation and selection of better quality fruits, Source of scion wood for production of seedlings	2
RNR-RDC- Wengkhar	Germplasm collection of Hazelnut varieties	Field genebank	Source of planting material	2
RNR-RDC- Wengkhar	Evaluation and germplasm collection of Cherry cultivars	Field genebank	Germplasm collection, Evaluation and selection of better quality fruits, Source of scion wood for production of seedlings	2
RNR-RDC- Wengkhar	Maintenance of basic seed of released varieties of vegetables	Seed genebank (short term collections)	Seed production and maintenance, supply to National Seed Centre every year for further multiplication	3

RNR-RDC- Wengkhar	Evaluation and maintenance of maize germplasm at RDC Wengkhar	Seed genebank (medium term collections)	Evaluation and maintenance of basic 4 seeds
RNR-RDC- Wengkhar	Evaluation and maintenance of rice germplasm at RDC Wengkhar	Seed genebank (medium term collections)	Evaluation and maintenance of basic seeds
RNR-RDC- Wengkhar	Evaluation and maintenance of Legumes germplasm at RDC Wengkhar	Seed genebank (medium term collections)	Evaluation and maintenance of basic seeds
RNR-RDC- Wengkhar	Evaluation and maintenance of Finger millet germplasm at RDC Wengkhar	Seed genebank (medium term collections)	Evaluation and maintenance of basic seeds
RNR-RDC- Wengkhar	Evaluation and maintenance of Wheat germplasm at RDC Wengkhar	Seed genebank (medium term collections)	Evaluation and maintenance of basic seeds
RNR-RDC- Wengkhar	Evaluation and maintenance of Barley germplasm at RDC Wengkhar	Seed genebank (medium term collections)	Evaluation and maintenance of basic seeds

Annexure 2: Details of *ex situ* collections in the country.

Stakeholder	Name of ex situ collection	Name of taxon	Status of accessions	Geog.origin	No. of accessi ons	No.of accessions safety- duplicated at other genebanks	Geneban k holding safety- duplicat e
NBC	Ex-situ/Gene bank Program, Agro- Biodiversity Conservation & Utilization Section	Amaranthus L	Traditional cultivar/Landrace	Different locations in Bhutan	10	0	NBC
NBC	Ex-situ/Gene bank Program, Agro- Biodiversity Conservation & Utilization Section	Hordeum vulgare	Traditional cultivar/Landrace	Different locations in Bhutan	30	0	NBC

NBC	Ex-situ/Gene bank Program, Agro- Biodiversity Conservation & Utilization Section	Phaseolus vulgaris	Traditional cultivar/Landrace	Different locations in Bhutan	57	0	NBC
NBC	Ex-situ/Gene bank Program, Agro- Biodiversity Conservation & Utilization Section	Fagopyron esculentum	Traditional cultivar/Landrace	Different locations in Bhutan	74	0	NBC
NBC	Ex-situ/Gene bank Program, Agro- Biodiversity Conservation & Utilization Section	Eleusine coracana	Traditional cultivar/Landrace	Different locations in Bhutan	70	0	NBC
NBC	Ex-situ/Gene bank Program, Agro- Biodiversity Conservation & Utilization Section	Zea mays	Traditional cultivar/Landrace	Different locations in Bhutan	80	0	NBC
NBC	Ex-situ/Gene bank Program, Agro- Biodiversity Conservation & Utilization Section	Brassica campestris var. toria	Traditional cultivar/Landrace	Different locations in Bhutan	40	0	NBC
NBC	Ex-situ/Gene bank Program, Agro- Biodiversity Conservation & Utilization Section	Oryza sativa	Traditional cultivar/Landrace	Different locations in Bhutan	338	0	NBC
NBC	Ex-situ/Gene bank Program, Agro- Biodiversity Conservation & Utilization Section	Pisum sativum	Traditional cultivar/Landrace	Different locations in Bhutan	3	0	NBC
NBC	Ex-situ/Gene bank Program, Agro- Biodiversity Conservation & Utilization Section	Glycine max	Traditional cultivar/Landrace	Different locations in Bhutan	20	0	NBC
NBC	Ex-situ/Gene bank Program, Agro- Biodiversity Conservation & Utilization Section	Vigna sp.	Traditional cultivar/Landrace	Different locations in Bhutan	40	0	NBC
NBC	Ex-situ/Gene bank Program, Agro- Biodiversity Conservation & Utilization Section	Triticum aestivum	Traditional cultivar/Landrace	Different locations in Bhutan	23	0	NBC
BPDP	Potato Seed Production	Solanum tuberosum	Advanced/Improv ed cultivar				BPDP
RNR-RDC, Bajo	Rice genepool strengthening project	Oryza sativa	Traditional cultivar/Landrace	Bhutan	150	150	IRRI

Demo			
emo Version, http://www.verydoc.com and http://ww	RNR- RDC,Wengkhar	Local Mandarin germplasm collection	Citrus reticulata
m, htt	RNR- RDC,Wengkhar	Evaluation and germplasm collection of wild citrus species and its relatives.	Citrus sp.
tp://	RNR- RDC,Wengkhar	Evaluation and germplasm collection of wild persimmon species	Diospyros sp.
ww	RNR- RDC,Wengkhar	Germplasm collection of local soft-shell walnut selections	Juglans regia
W.V	RNR- RDC,Wengkhar	Evaluation and germplasm collection of Exotic citrus cultivar	Citrus reticulata
ery	RNR- RDC,Wengkhar	Evaluation and germplasm collection of Exotic citrus cultivar	Citrus unshiu
dloc	RNR- RDC,Wengkhar	Evaluation and germplasm collection of Exotic citrus cultivar	Citrus reticulata
00	RNR- RDC,Wengkhar	Evaluation and germplasm collection of Exotic citrus cultivar	Citrus reticulata
B	RNR- RDC,Wengkhar	Evaluation and germplasm collection of Exotic citrus cultivar	Citrus reticulata
ind.	RNR- RDC,Wengkhar	Evaluation and germplasm collection of Exotic citrus cultivar	Citrus limon
la teta	RNR- RDC,Wengkhar	Evaluation and germplasm collection of Exotic citrus cultivar	Citrus sinensis
<u>م://</u>	RNR- RDC,Wengkhar	Evaluation and germplasm collection of Exotic citrus cultivar	Citrus maxima
WW	RNR- RDC,Wengkhar	Evaluation and germplasm collection of Asian pears	Pyrus pyrifolia
W.V	RNR- RDC,Wengkhar	Evaluation and germplasm collection of Persimmon	Diospyros kaki
eryp	RNR- RDC,Wengkhar	Evaluation and germplasm collection of peach, plum, apricot, loquat, apple, olive, grapes, cherry,kiwifruit	Prunus persica
w.verypdif.com			

Traditional

Traditional

Traditional

ed cultivar

Wild

cultivar/Landrace

cultivar/Landrace

cultivar/Landrace

Advanced/Improv

Citrus

growing region

Bhutan

Native

Bhutan

Native

Bhutan

Eastern

region Bhutan

Japan

Japan

Japan

Japan

Japan

Japan

Japan

Japan

Japan

Nepal, Bhutan

57

24

3

6

3

4

1

1

2

1

11

7

7

of

to 5

to 1

of

v

RNR- RDC,Wengkhar	Evaluation and germplasm collection of peach, plum, apricot, loquat, apple, olive, grapes, cherry, kiwifruit	Prunus sp.	Advanced/Improv ed cultivar	Japan	8	
RNR- RDC,Wengkhar	Evaluation and germplasm collection of peach, plum, apricot, loquat, apple, olive, grapes, cherry,kiwifruit	Malus domestica	Advanced/Improv ed cultivar	RDC Bajo	2	
RNR- RDC,Wengkhar	Evaluation and germplasm collection of peach, plum, apricot, loquat, apple, olive, grapes, cherry,kiwifruit	Prunus cerasus	Advanced/Improv ed cultivar	Japan	5	
RNR- RDC,Wengkhar	Evaluation and germplasm collection of peach, plum, apricot, loquat, apple, olive, grapes, cherry,kiwifruit	Vitis vinifera	Advanced/Improv ed cultivar	Japan	3	
RNR- RDC,Wengkhar	Evaluation and germplasm collection of peach, plum, apricot, loquat, apple, olive, grapes, cherry,kiwifruit	Olea europaea	Advanced/Improv ed cultivar	Japan	4	
RNR- RDC,Wengkhar	Evaluation and germplasm collection of peach, plum, apricot, loquat, apple, olive, grapes, cherry,kiwifruit	Actinidia deliciosa	Advanced/Improv ed cultivar	Semtokha	5	
RNR- RDC,Wengkhar	Evaluation and germplasm collection of Mango	Mangifera indica	Advanced/Improv ed cultivar	India	4	
RNR- RDC,Wengkhar	Evaluation and germplasm collection of Exotic walnut varieties	Juglans regia	Advanced/Improv ed cultivar	India, Holland	19	
RNR- RDC,Wengkhar	Germplasm collection of Hazelnut varieties	Corylus avellana	Advanced/Improv ed cultivar	Germany	6	
RNR- RDC,Wengkhar	Maintenance of basic seed of released varieties of vegetables	Brassica oleracea var. botrytis	Advanced/Improv ed cultivar	Japan	2	
RNR- RDC,Wengkhar	Maintenance of basic seed of released varieties of vegetables	Brassica juncea	Advanced/Improv ed cultivar	Japan	2	
RNR- RDC,Wengkhar	Maintenance of basic seed of released varieties of vegetables	Daucus carota	Traditional cultivar/Landrace	Japan	1	
RNR- RDC,Wengkhar	Maintenance of basic seed of released varieties of vegetables	Capsicum annuum	Traditional cultivar/Landrace	Japan and landrace	2	
RNR- RDC,Wengkhar	Maintenance of basic seed of released varieties of vegetables	Cucurbita maxima	Traditional cultivar/Landrace	Japan	1	
RNR- RDC,Wengkhar	Ex-situ conservation of PGRFA using conventional seed storage methods	Zea mays	Traditional cultivar/Landrace			

RNR- RDC,Wengkhar	Ex-situ conservation of PGRFA using conventional seed storage methods	Oryza sativa	Traditional cultivar/Landrace			
RNR- RDC,Wengkhar	Ex-situ conservation of PGRFA using conventional seed storage methods	Phaseolus sp.	Traditional cultivar/Landrace			
RNR- RDC,Wengkhar	Ex-situ conservation of PGRFA using conventional seed storage methods	Eleusine coracana	Traditional cultivar/Landrace			
RNR- RDC,Wengkhar	Ex-situ conservation of PGRFA using conventional seed storage methods	Triticum sp.	Traditional cultivar/Landrace			
RNR- RDC,Wengkhar	Ex-situ conservation of PGRFA using conventional seed storage methods	Hordeum vulgare	Traditional cultivar/Landrace			
RNR- RDC,Wengkhar	Evaluation and germplasm collection of Exotic citrus cultivar	Citrus paradisi	Advanced/Improv ed cultivar		2	
RNR- RDC,Wengkhar	Evaluation and germplasm collection of Exotic citrus cultivar	Poncirus trifoliata	Advanced/Improv ed cultivar		3	
RNR- RDC,Wengkhar	Evaluation and germplasm collection of Exotic citrus cultivar	Fortunella japonica	Advanced/Improv ed cultivar	Japan	1	
RNR- RDC,Wengkhar	Evaluation and germplasm collection of Avocado	Persea americana	Advanced/Improv ed cultivar		4	
RNR- RDC,Wengkhar	Evaluation and germplasm collection of Chestnut	Castanea sp.	Advanced/Improv ed cultivar	Holland	5	

Name of crop	Trait(s)/charac.	Agroeco.zone(s)/ Farm. Sys.	Estimated imp. of the improv.	Germplasm source(s)	Farmers invol. in	No. of proff. Staff	Output produced	Output prod. Yr.
Potato	Yield, pest and disease resistance, maturity, tuber quality.	Dry land farming system in High and mid altitude zones.	High	Regional/International network;CGIAR genebank;Public organization from developed country	Selecting from fixed lines or finished varieties (participatory varietal selection)	8	4 varieties released (Desiree - 1988, Kufri Jyoti- 1988, Yusi Kaap- 1988, Khangma Kaap- 2002)	2002
Rice	High yield Disease resistance Drought tolerance Grain quality	Rice based system High and mid altitude areas	High	Regional/International network;CGIAR genebank	Selecting from fixed lines or finished varieties (participatory varietal selection)	4	6 HYVs The program commenced from 1988 and continued till 2010.	
Maize	Yield, disease resistance, crop duration, height, husk cover, lodging tolerance.	High, mid and low altitude zones	High	Regional/International network;CGIAR genebank	Selecting from fixed lines or finished varieties (participatory varietal selection)	5	3 varieties (Yangtsipa, Khangma Ashom 1 and Khangma Ashom 2) released between 1988 to 1990	1990
Wheat	Yield, Rust resistance.	Rice based farming system	Medium	Regional/International network;CGIAR genebank	Selecting from fixed lines or finished varieties (participatory varietal selection)	4	3 varities released (Sonalika in 1988, Bajo Ka 1- 1991, Bajo Ka 2- 1994)	1994
Mustard	Yield, oil recovery, pest and disease resistance.	Wet land and dry land farming systems	Medium	Regional/International network;CGIAR genebank	Selecting from fixed lines or finished varieties (participatory varietal selection)	4	4 varities released (Type 9- 1989, M 27- 1989, Bajo Peka 1- 1994 and Bajo Peka 2- 1994)	1994

Annex 3: Crop breeding programs carried out in the country.

Annex 4: Programs/projects/activities related to seed production and distribution in the country.

SH	Name of programme/project /activity	Name of crop/crop group	Name of taxon	Topics covered	Reference
NSC	Contract Growers	Rice/Cereals	Oryza sativa	Seed production;Seed storage;Seed processing;Seed quality control;Seed distribution;Participatory community-based activities;Linkages between formal and informal seed sectors	
NSC	Contract Growers	Maize/Cereal	Zea mays	Seed production;Seed storage;Seed processing;Seed quality control;Seed distribution;Participatory community-based activities;Linkages between formal and informal seed sectors	
NSC	Contract Growers	Soya/Legume	Glycine max	Seed production;Seed storage;Seed processing;Seed quality control;Seed distribution;Participatory community-based activities;Linkages between formal and informal seed sectors	Major vegetable crop and seed production guidebook
NSC	Contract Growers	Seed potato	Solanum tuberosum	Seed production;Seed storage;Seed processing;Seed quality control;Seed distribution;Participatory community-based activities;Linkages between formal and informal seed sectors	
NSC	Contract Growers	Pea/Legumes	Pisum sativum	Seed production;Seed storage;Seed processing;Seed quality control;Seed distribution;Participatory community-based activities;Linkages between formal and informal seed sectors	Major vegetable crop and seed production guidebook
NSC	Contract Growers	Beans/Legume	Phaseolus vulgaris	Seed production;Seed storage;Seed processing;Seed quality control;Seed distribution;Participatory community-based activities;Linkages between formal and informal seed sectors	Major vegetable crop and seed production guidebook
NSC	Farm production	Radhis/Root crops	Raphanus sativus	Seed production;Seed storage;Seed processing;Seed quality control;Seed distribution;Participatory community-based activities;Linkages between formal and informal seed sectors	Major vegetable crop and seed production guidebook
NSC	Contract Growers	Broccoli/Cole crops	Brassica oleracea var. italica	Seed production;Seed storage;Seed processing;Seed quality control;Seed distribution;Participatory community-based activities;Linkages between formal and informal seed sectors	

NSC	Contract Growers	Cauliflower/Cole Crops	Brassica oleracea var. botrytis	Seed production;Seed storage;Seed processing;Seed quality control;Seed distribution;Participatory community-based activities;Linkages between formal and informal seed sectors.	
NOP	Organic Vegetable Program	Vegetables	Lycopersicon esculentum	Seed distribution;Participatory community-based activities;Linkages between formal and informal seed sectors	A Guide to Organic Agriculture in Bhutan;National Framework for Organic farming in Bhutan;Training Manual;National Organic Standards
NOP	Organic Vegetable Program	Vegetables	Spinacia oleracea	Seed distribution;Participatory community-based activities;Linkages between formal and informal seed sectors	A Guide to Organic Agriculture in Bhutan;National Framework for Organic farming in Bhutan;Training Manual;National Organic Standards
NOP	Organic Vegetable Program	Vegetables	Capsicum annuum	Seed distribution;Participatory community-based activities;Linkages between formal and informal seed sectors	A Guide to Organic Agriculture in Bhutan;National Framework for Organic farming in Bhutan;Training Manual;National Organic Standards
NOP	Organic Vegetable Program	Vegetables	Daucus carota	Seed distribution;Participatory community-based activities;Linkages between formal and informal seed sectors	A Guide to Organic Agriculture in Bhutan;National Framework for Organic farming in Bhutan;Training Manual;National Organic Standards.
NOP	Organic Vegetable Program	Vegetables	Lactuca sativa	Seed distribution;Participatory community-based activities;Linkages between formal and informal seed sectors	A Guide to Organic Agriculture in Bhutan;National Framework for Organic farming in Bhutan;Training Manual;National Organic Standards

NOP	Organic V Program	egetable	Vegetables	Beta vulgaris	Seed distribution;Participatory community-based activities;Linkages between formal and informal seed sectors	A Guide to Organic Agriculture in Bhutan;National Framework for Organic farming in Bhutan;Training Manual;National Organic Standards
NOP	Organic V Program	egetable	Vegetables	Amaranthus sp.	Seed distribution;Participatory community-based activities;Linkages between formal and informal seed sectors	A Guide to Organic Agriculture in Bhutan;National Framework for Organic farming in Bhutan;Training Manual;National Organic Standards
NOP	Organic V Program	regetable	Vegetables	Chenopodium quinoa	Seed distribution;Participatory community-based activities;Linkages between formal and informal seed sectors	A Guide to Organic Agriculture in Bhutan;National Framework for Organic farming in Bhutan;Training Manual;National Organic Standards
NOP	Organic V Program	egetable	Vegetables	Ocimum basilicum	Seed distribution;Participatory community-based activities;Linkages between formal and informal seed sectors	A Guide to Organic Agriculture in Bhutan;National Framework for Organic farming in Bhutan;Training Manual;National Organic Standards
NOP	Organic V Program	egetable	Vegetables	Atriplex hortensis	Seed distribution;Participatory community-based activities;Linkages between formal and informal seed sectors	A Guide to Organic Agriculture in Bhutan;National Framework for Organic farming in Bhutan;Training Manual;National Organic Standards
NOP	Organic V Program	egetable	Vegetables	Cucumis melo	Seed distribution;Participatory community-based activities;Linkages between formal and informal seed sectors	A Guide to Organic Agriculture in Bhutan;National Framework for Organic farming in Bhutan;Training Manual;National Organic Standards

NOP	Organic Vegetable Program	Vegetables	Solanum melongena	Seed distribution;Participatory community-based activities;Linkages between formal and informal seed sectors	A Guide to Organic Agriculture in Bhutan;National Framework for Organic farming in Bhutan;Training Manual;National Organic Standards
NOP	Organic Vegetable Program	Vegetables	Cucumis sativus	Seed distribution;Participatory community-based activities;Linkages between formal and informal seed sectors	A Guide to Organic Agriculture in Bhutan;National Framework for Organic farming in Bhutan;Training Manual;National Organic Standards
NOP	Organic Fruit Program	Fruits	Cucurbita pepo	Seed distribution;Participatory community-based activities;Linkages between formal and informal seed sectors	
NOP	Organic Fruit Program	Fruits	Cucurbita moschata	Seed distribution;Participatory community-based activities;Linkages between formal and informal seed sectors	
NOP	Organic Maize Program	Cereal	Zea mays	Seed distribution;Participatory community-based activities;Linkages between formal and informal seed sectors	
BPDP	Potato Seed Production	Seed potato	Solanum etuberosum	Seed production;Seed storage;Seed processing;Seed quality control;Seed distribution;Participatory community-based activities;Linkages between formal and informal seed sectors	
Hot. Div	Citrus rootstock seed production and distribution	Fruits	Poncirus trifoliata	Seed production;Seed processing;Seed distribution	
RNR- RDC- Wengkhar	Maintenance of basic seed of released varieties of vegetables	Vegetables		Seed production;Seed storage;Seed processing;Seed quality control;Seed distribution	Annual Reports

RNR- RDC- Wengkhar	On-farm vegetable seed production program	Vegetables		Seed production;Seed storage;Seed processing;Seed quality control;Seed distribution;Participatory community-based activities;Linkages between formal and informal seed sectors.	Horticulture Research and Development Project Report
RNR- RDC- Wengkhar	Citrus rootstock seed production and distribution	USDA trifoliate orange	Poncirus trifoliata	Seed production;Seed storage;Seed processing;Seed quality control;Seed distribution	

Annexure 5: List of registered, released and cultivated varieties.

Name of crop	Name of cultivar	Туре	Year of regis.	Year of release	Targetagro-ecologicalenvironment(s)	Important characteristics
Ladies Finger/Okra	Kranti	Improved variety	2004	2004	Recommended Agro-ecology (MASL)-:600-1500	Yield Potential (t/acre)-: 3.0 - 5.0 Maturity (days after sowing)-70-80
Bulb Onion	Bajogop 1	Improved variety	2002	2002	Recommended Agro-ecology (MASL)-:<2200	Yield Potential (t/acre)-: 7.0 - 8.0 Maturity (days after sowing)-120 - 140
Bulb Onion	Bombay Red	Improved variety	2002	2002	Recommended Agro-ecology (MASL)-:<2200	Yield Potential (t/acre)-: 4.0 - 6.0 Maturity (days after sowing)-110-160
Bunching Onion	No 21	Improved variety	2002	2002	Recommended Agro-ecology (MASL)-:<2600	Yield Potential (t/acre)-: 1.0 - 3.0 Maturity (days after sowing)-80-90
Bulb Onion	Senshu Red	Improved variety	1994	1994	Recommended Agro-ecology (MASL)-:<2600	Yield Potential (t/acre)-: 7.0 Maturity (days after sowing)-120 - 170
Bulb Onion	White Creole	Improved variety	2002	2002	Recommended Agro-ecology (MASL)-:<2600	Yield Potential (t/acre)-: 5.0 - 7.0 Maturity (days after sowing)-120 - 160
Garlic (bulb)	Local Selection	Improved variety	1990	1990	Recommended Agro-ecology (MASL)-:<2000	Yield Potential (t/acre)-: 4.0 - 6.0 Maturity (days after sowing)-230-250
Cardamom	Bharlangey	Improved variety	2002	2002	Recommended Agro-ecology (MASL)-:900 - 1600	Yield Potential (t/acre)-: 0.25 - 0.35 Maturity (days after sowing)-Sept-Oct
Cardamom	Golsey	Improved variety	2002	2002	Recommended Agro-ecology (MASL)-:900 - 1200	Yield Potential (t/acre)-: 0.25 - 0.35 Maturity (days after sowing)-August-Sept
Almonds	Dhebhar Badhan	Improved variety	2004	2004	Recommended Agro-ecology (MASL)-:1302 - 2500	Yield Potential (t/acre)-: 2.5 kg/tree Maturity (days after sowing)-Late August

Dema					
) Ver	Almonds	Drake	Improved variety	2004	2004
sion	Almonds	Kagzi	Improved variety	2004	2004
ı, İnt	Almonds	Texas	Improved variety	2004	2004
tp://	Celery	Cornel	Improved variety	2002	2002
/ww	Fodder peanut	Fodder peanut	Improved variety	2001	2001
VW.	Arecanut	Bhur selection	Improved variety	2004	2004
Ver	Asparagus	Mary Washington	Improved variety	2002	2002
ydlo	Asparagus	UC-157 (Hybrid)	Improved variety	2006	2006
N 2 2	Oat (FOB)	Oat (FOB)	Improved variety	2001	2001
	Oat (Naked)	Oat (Naked)	Improved variety	2004	2004
amd	Oat (Stampede)	Oat (Stampede)	Improved variety	2004	2004
· Intt	Beetroot	DDR*	Improved variety	2004	2004
p://	Fodder Beet (Alba)	Fodder Beet (Alba)	Improved variety	2004	2004
WW	Palisade Grass	Palisade Grass	Improved variety	2002	2002
W.V	Ruzi	Ruzi	Improved variety	2002	2002
Cery	Turnip	Local Purple	Improved variety	1990	1990
Demo Version, http://www.verydoc.com and http://www.verypdf.com	L	1	1	1	

B

Recommended

Recommended

Recommended

Recommended

(MASL)-:<2600

Recommended

(MASL)-:<1500

(MASL)-:<1000

Recommended

Recommended

Recommended

Recommended

Recommended

Recommended

(MASL)-:<2500

Recommended

Recommended

(MASL)-:<1500

Recommended

Recommended

(MASL)-:>1000

(MASL)-:500-2000

(MASL)-:1000-2500

(MASL)-:1000-2600

(MASL)-:20 - 4000

(MASL)-:200-4000

(MASL)-:200-4000

(MASL)-:2000-3500

Recommended

(MASL)-:1301 - 2500

(MASL)-:1303 - 2500

(MASL)-:1300 - 2500

Agro-ecology

Yield Potential (t/acre)-:

(days after sowing)-120-160

(days after sowing)-1yr (Perennial)

(days after sowing)-Dec-March Yield Potential (t/acre)-: 0.5 - 1

(days after sowing)-2-3 yrs

(days after sowing)-2-3 yrs

(days after sowing)- 1 yr (Annual)

(days after sowing)-1 yr (Perennial)

(days after sowing)-1 yr (Perennial)

(days after sowing)-70-80

(days after sowing)-70-90

(days after sowing)-Early August Yield Potential (t/acre)-:

Maturity (days after sowing)-Late August

Maturity (days after sowing)-Late August

Yield Potential (t/acre)-: 1.6 kg/tree Maturity

Yield Potential (t/acre)-: 5.0 - 6.0 Maturity

Yield Potential (t/acre)-: 1.1 - 2.0 Maturity

Yield Potential (t/acre)-: 3.0 - 5.0 Maturity

Yield Potential (t/acre)-: 1.0 - 2.0 Maturity

Yield Potential (t/acre)-: 2.0 - 3.0 Maturity

Yield Potential (t/acre)-: 2.0 - 3.0 Maturity

Yield Potential (t/acre)-: 2.2 - 4.0 Maturity

Yield Potential (t/acre)-: 4.0 - 5.0 Maturity

Yield Potential (t/acre)-: 1.5 - 3.0 Maturity

Yield Potential (t/acre)-: 3.2 - 3.6 Maturity

Yield Potential (t/acre)-: 2.8 - 3.2 Maturity

Yield Potential (t/acre)-: 8-12 t/ac Maturity

0.45 kg/tree

0.12 kg/tree

Maturity

Demo Versio	
Ver	Turnip
SIOI	Mustard Oil Seed
n, İn	Mustard Oil Seed
ttp:	Mustard Green
//w	Mustard Oil Seed
WW.	Mustard Green
.ver	Mustard Green
ydlo	Mustard Green
ttp://www.verydloc.com	Rapeseed
dd au	Swede Var. Ostega
nd ht	Cauliflower
ttp://	Cauliflower
WWW	Cauliflower
/.ver	Cauliflower
ypdf.con	1

B

PTWG

Bajo Peka 1

Bajo Peka 2

Him Beauty

Takana Red

Wengkhar

Petshe 1*

Wengkhar

Jakar pekha*

Swede Var.

Ostega

19905

Khangma

Khangma

Kopi 2

White

Summer

Kopi 1

Petshe 2*

M-27

1990

1994

1994

1990

1989

1990

2004

2004

2004

2001

2002

2004

2004

1990

Improved variety

1990

1994

1994

1990

1989

1990

2004

2004

2004

2001

2002

2004

2004

1990

Recommended

(MASL)-:< 2000

(MASL)-:>1000

(MASL)-:< 2000

(MASL)-:< 2000

(MASL)-:1200 - 2600

(MASL)-:1200 - 2600

(MASL)-:600 - 2600

(MASL)-:600 - 2600

(MASL)-:2600-3200

(MASL)-:2500-2700

(MASL)-:1500-2200

(MASL)-:600 to 2500

(MASL)-:600 to 2500

(MASL)-:1500-2000

Agro-ecology

Yield Potential (t/acre)-: 8.0 - 12.0 Maturity

Yield Potential (t/acre)-: 0.5 Maturity (days

Yield Potential (t/acre)-: 0.4 Maturity (days

Yield Potential (t/acre)-: 2.5 - 4.0 Maturity

Yield Potential (t/acre)-: 0.4 Maturity (days

Yield Potential (t/acre)-: 2.0 - 3.0 Maturity

Yield Potential (t/acre)-: 3.5 - 4.0 Maturity

Yield Potential (t/acre)-: 3.5 - 4.0 Maturity

Yield Potential (t/acre)-: 0.4 - 0.5 Maturity

Yield Potential (t/acre)-: 2.0 - 2.5 Maturity

Yield Potential (t/acre)-: 3.0 - 4.0 Maturity

Yield Potential (t/acre)-: 7.0 - 8.0 Maturity

(days after sowing)-60-70

after sowing)-145-155

after sowing)-120-130

after sowing)-85-90

(days after sowing)-50-60

(days after sowing)-50-60

(days after sowing)-100-120

(days after sowing)-100-120

(days after sowing)-110-130

(days after sowing)-120

(days after sowing)-90

Yield Potential (t/acre)-:

Yield Potential (t/acre)-:

Maturity (days after sowing)-120

Maturity (days after sowing)-90-100

(days after sowing)-1 year (annual)

10.0 - 12.0

10.0 - 12.0

XV

Cauliflower	White Top	Improved variety	1990	1990	Recommended Agro-ecology (MASL)-:1500-2600	Yield Potential (t/acre)-: 10.0 - 15.0 Maturity (days after sowing)-100
Cabbage	Bonday Cross (Hybrid)	Improved variety	2006	2006	Recommended Agro-ecology (MASL)-:Across all AEZ	Yield Potential (t/acre)-: 10.0 - 11.0 Maturity (days after sowing)-90-110
Cabbage	Copenhagen Market	Improved variety	1990	1990	Recommended Agro-ecology (MASL)-:<2600	Yield Potential (t/acre)-: 9.0 - 10.0 Maturity (days after sowing)-75-85
Cabbage	Gianty (Hybrid)	Improved variety	2006	2006	Recommended Agro-ecology (MASL)-:Across all AEZ	Yield Potential (t/acre)-: 11.0 - 12.0 Maturity (days after sowing)-70-80
Cabbage	Golden Acre	Improved variety	1990	1990	Recommended Agro-ecology (MASL)-:<2600	Yield Potential (t/acre)-: 5.0 - 6.0 Maturity (days after sowing)-70-80
Cabbage	Green Coronate (Hybrid)	Improved variety	2006	2006	Recommended Agro-ecology (MASL)-:Across all AEZ	Yield Potential (t/acre)-: 12.0 - 13.0 Maturity (days after sowing)-80-90
Chinese Cabbage	Kyoto 1	Improved variety	1990	1990	Recommended Agro-ecology (MASL)-:1500-2200	Yield Potential (t/acre)-: 12.0 - 16.0 Maturity (days after sowing)-60-85
Cabbage	Lucky Ball (Hybrid)	Improved variety	2007	2007	Recommended Agro-ecology (MASL)-:	Yield Potential (t/acre)-: 9.0 - 10.0 Maturity (days after sowing)-80-100
Cabbage	T1-163 (Hybrid)	Improved variety	2006	2006	Recommended Agro-ecology (MASL)-:Across all AEZ	Yield Potential (t/acre)-: 10.0 - 11.0 Maturity (days after sowing)-65-75
Broccoli	Desico	Improved variety	1994	1994	Recommended Agro-ecology (MASL)-:600-2600	Yield Potential (t/acre)-: 0.8 - 1.0 Maturity (days after sowing)-100-110
Japanese Green	Mibuna	Improved variety	1990	1990	Recommended Agro-ecology (MASL)-:<2600	Yield Potential (t/acre)-: 3.0 - 4.0 Maturity (days after sowing)-40-50
Japanese Green	Taisai	Improved variety	1990	1990	Recommended Agro-ecology (MASL)-:<2600	Yield Potential (t/acre)-: 3.0 - 4.0 Maturity (days after sowing)-40-50
Capsicum	California Wonder	Improved variety	1990	1990	Recommended Agro-ecology (MASL)-:700-2000	Yield Potential (t/acre)-: 4.0 - 5.0 Maturity (days after sowing)-75-80

Chilli	Sha Ema	Improved variety	1990	1990	Recommended Agro-ecology (MASL)-:600-2000	Yield Potential (t/acre)-: 15.0 - 20.0 Maturity (days after sowing)-90-100
Chilli	Super Solo *	Improved variety	2004	2004	Recommended Agro-ecology (MASL)-:700 to 2500	Yield Potential (t/acre)-: 19.0 Maturity (days after sowing)-90-10
Chilli	Yangtse aeyma	Improved variety	2007	2007	Recommended Agro-ecology (MASL)-:1000-2000	Yield Potential (t/acre)-: 4.0 - 6.0 Maturity (days after sowing)-90-100
Centro	Centro	Improved variety				
Lime	Bears (Swingle)	Improved variety	2004	2004		Yield Potential (t/acre)-: 1.0 - 2.0 Maturity (days after sowing)-Aug-January
Lime	Rangpur lime (as rootstock)	Improved variety	2004	2004		Yield Potential (t/acre)-: Rootstock Maturity (days after sowing)-Rootstock
Mandarin/Orange	Dorokha Selection*	Improved variety	2004	2004		Yield Potential (t/acre)-: 4.0 - 5.0 Maturity (days after sowing)-Oct-December
Mandarin/Orange	Wengkhar Tshalu 1	Improved variety	2007	2007		Yield Potential (t/acre)-: >3.0 Maturity (days after sowing)-Mid November
Mandarin/Orange	Wengkhar Tshalu 2	Improved variety	2007	2007		Yield Potential (t/acre)-: >3.0 Maturity (days after sowing)-Mid November
Mandarin rootsock	Carrizo citrange	Improved variety	2006	2006		Yield Potential (t/acre)-: Rootstock Maturity (days after sowing)-
Mandarin rootsock	Cleopatra mandarin	Improved variety	2006	2006		Yield Potential (t/acre)-: Rootstock Maturity (days after sowing)-
Mandarin rootsock	Troyer citrange	Improved variety	2006	2006		Yield Potential (t/acre)-: Rootstock Maturity (days after sowing)-
Mandarin rootsock	Wengkhar Tshalu Rhato 1	Improved variety	2006	2006		Yield Potential (t/acre)-: Rootstock Maturity (days after sowing)-
Musk Melon	Honey Dew	Improved variety	1990	1990		Yield Potential (t/acre)-: 2.0 - 4.0 Maturity (days after sowing)-90-110
Cucumber	Bajogenchu- 1	Improved variety	1999	1999		Yield Potential (t/acre)-: 2.0 - 4.0 Maturity (days after sowing)-70-85
Cucumber	Shabi Genchu	Improved variety	1990	1990		Yield Potential (t/acre)-: 1.2 - 2.0 Maturity (days after sowing)-70 - 100

Pumpkin	Rongthong Brumsha	Improved variety	1990	1990	Yield Potential (t/acre)-: 2.0 - 4.0 Maturity (days after sowing)-100-140
Pumpkin	Summer Squash	Improved variety	1994	1994	Yield Potential (t/acre)-: 1.0 - 2.0 Maturity (days after sowing)-60-80
Pumpkin	Tetsu Kabuta	Improved variety	1990	1990	Yield Potential (t/acre)-: 2.0 - 3.0 Maturity (days after sowing)-90-100
Pumpkin	Wengkhar Kakur1	Improved variety	2007	2007	Yield Potential (t/acre)-: 1.0 - 2.0 Maturity (days after sowing)-90-100
Cocks foot., Var Amba	Cocks foot., Var Amba	Improved variety	2001	2001	Yield Potential (t/acre)-: 0.8 - 1.2 Maturity (days after sowing)-1 yr (Perennial)
Carrot	All Seasens Cross (Hybrid)	Improved variety	2006	2006	Yield Potential (t/acre)-: 8.0 - 10.0 Maturity (days after sowing)-110-120
Carrot	Early Nantes	Improved variety	1990	1990	Yield Potential (t/acre)-: 4.0 - 6.0 Maturity (days after sowing)-80-90
Carrot	Wengkhar laphu maap	Improved variety	2006	2006	Yield Potential (t/acre)-: 14.0 Maturity (days after sowing)-105
Carrot	New Khuruda	Improved variety	2006	2006	Yield Potential (t/acre)-: 8.0 - 9.0 Maturity (days after sowing)-100-110
Carrot	Nisa	Improved variety	2002	2002	Yield Potential (t/acre)-: 4.0 - 6.0 Maturity (days after sowing)-90-100
Greenleaf desmodium	Greenleaf desmodium	Improved variety	2001	2001	Yield Potential (t/acre)-: 2.0 - 2.5 Maturity (days after sowing)-1 yr (Perennial)
Persimom	Fuyu*	Improved variety	2004	2004	Yield Potential (t/acre)-: 3.0 - 4.0 Maturity (days after sowing)-Mid November
Persimom	Jiro*	Improved variety	2004	2004	Yield Potential (t/acre)-: 3.0 - 4.0 Maturity (days after sowing)-Early October
Persimom	Wengkhar anday 1	Improved variety	2007	2007	Yield Potential (t/acre)-: 2.0 - 3.0 Maturity (days after sowing)-Mid October
Finger millet	Lingmithang Kongpu-1	Improved variety	2002	2002	Yield Potential (t/acre)-: 0.7 - 0.8 Maturity (days after sowing)-120

Finger millet	Lingmithang Kongpu-2	Improved variety	2002	2002	Yield Potential (t/acre)-: 0.84 - 0.85 Matu (days after sowing)-140
Tall Fescue Var. Barcel	Tall Fescue Var. Barcel	Improved variety	2001	2001	Yield Potential (t/acre)-: 1.5 - 3.0 Matu (days after sowing)-1 yr (Perennial)
Fig	Fig	Improved variety	2001	2001	Yield Potential (t/acre)-: 3.0 - 3.5 Matu (days after sowing)-2-3 yrs (Fodder Tree)
Straw berry	Yusi sagong 1	Improved variety	2006	2006	Yield Potential (t/acre)-: 0.7 Maturity (a after sowing)-8 months
Soybean	Bragg	Improved variety	2002	2002	Yield Potential (t/acre)-: 0.6 - 1.0 Matu (days after sowing)-130-140
Soybean	Khangma Libi-1	Improved variety	1999	1999	Yield Potential (t/acre)-: 0.4 - 0.6 Matu (days after sowing)-140
Soybean	Khangma Libi-2	Improved variety	2002	2002	Yield Potential (t/acre)-:0.3-1.2Matu(days after sowing)-130
Soybean	One Daughter	Improved variety	1994	1994	Yield Potential (t/acre)-: 0.3-0.4 Mate (days after sowing)-160
Walnut	Kanthel	Improved variety	2004	2004	Yield Potential (t/acre)-: 1.0 - 1.5 Mate (days after sowing)-September
Walnut	Yusipang 2	Improved variety	2004	2004	Yield Potential (t/acre)-: 0.5 - 1.0 Mate (days after sowing)-September
Lettuce	Great Lake	Improved variety	1990	1990	Yield Potential (t/acre)-: 3.0 - 4.0 Mate (days after sowing)-70-80
Bottle Gourd	Mindapur Round	Improved variety	1999	1999	Yield Potential (t/acre)-: 6.0 - 7.0 Matu (days after sowing)-85-95
Litchi	Bhur selection-1*	Improved variety	2004	2004	Yield Potential (t/acre)-: 9.0 -10.0 Mate (days after sowing)-June-July
Litchi	Early Bedana	Improved variety	2006	2006	Yield Potential (t/acre)-: 8.0 - 9.0 Matu (days after sowing)-Early June
Litchi	Shahi*	Improved variety	2006	2006	Yield Potential (t/acre)-: 10.0 - Maturity (days after sowing)-Late June
Italian Rye grass Var. Lipo	Italian Rye grass Var. Lipo	Improved variety	2001	2001	Yield Potential (t/acre)-: 1.2 - 2.2 Mate (days after sowing)-1 yr (Perennial)

Demo V		
Version	Tomato] I
iom,	Tomato	(
1 btt	Tomato	1
lttp://www.verydoc.com and 1	Tomato	1
WW	Apple (Scion)	1
₩.	Apple (Scion)	I
Ver	Apple (Scion)	(
ydo	Apple (Scion)	J
N 0.0	Apple (Scion)	I
	Apple (Scion)	1
aund	Apple (Scion)	1
l Intr	Apple (Scion)	l
tp://wv	Apple (Scion)	I
/\\\	Apple (Scion)	I
VW.	Apple (Scion)	I I
Vei	Apple Root Stock	1
Sypd	Apple Root Stock	1
f.com		

			-	,
()	t		5

Tomato	Bajo Lambenda 1	Improved variety	2002	2002	Yield Potential (t/acre)-: 9.0 - 10.0 Maturity (days after sowing)-80-90
Tomato	Cherry Tomato	Improved variety	1999	1999	Yield Potential (t/acre)-: 8.0 - 12.0 Maturity (days after sowing)-60-70
Tomato	Nozomi	Improved variety	1990	1990	Yield Potential (t/acre)-: 4.5 - 6.0 Maturity (days after sowing)-90-100
Tomato	Roma	Improved variety	1990	1990	Yield Potential (t/acre)-: 4.0 - 6.0 Maturity (days after sowing)-90-150
Apple (Scion)	Bajo Apple	Improved variety	2004	2004	Yield Potential (t/acre)-: 2.5 Maturity (days after sowing)-Mid July
Apple (Scion)	Fuji	Improved variety	2007	2007	Yield Potential (t/acre)-: 5.0 - 7.0 Maturity (days after sowing)-October
Apple (Scion)	Golden Delicious	Improved variety	1994	1994	Yield Potential (t/acre)-: 3.7 Maturity (days after sowing)-Sept-Oct
Apple (Scion)	Jonathan	Improved variety	1994	1994	Yield Potential (t/acre)-: 5.0 Maturity (days after sowing)-October
Apple (Scion)	Lobo	Improved variety	2002	2002	Yield Potential (t/acre)-: 3.2 Maturity (days after sowing)-Late September
Apple (Scion)	Mutsu	Improved variety	2007	2007	Yield Potential (t/acre)-: 5.0 - 7.0 Maturity (days after sowing)-Early October
Apple (Scion)	Red chief	Improved variety	2004	2004	Yield Potential (t/acre)-: 2.0 - 3.0Maturity(days after sowing)-Sept October
Apple (Scion)	Red Delicious	Improved variety	1994	1994	Yield Potential (t/acre)-: 7.0 Maturity (days after sowing)-Sept-October
Apple (Scion)	Red Free	Improved variety	2004	2004	Yield Potential (t/acre)-: 3.8 Maturity (days after sowing)-Mid August
Apple (Scion)	Rich-a-Red	Improved variety	1994	1994	Yield Potential (t/acre)-: 3.5 Maturity (days after sowing)-August-Sept
Apple (Scion)	Royal Delicious	Improved variety	1994	1994	Yield Potential (t/acre)-: 7.0 Maturity (days after sowing)-Sept-Oct
Apple Root Stock	MM-106	Improved variety	1994	1994	Yield Potential (t/acre)-: Rootstock Maturity (days after sowing)-
Apple Root Stock	MM-111	Improved variety	2006	2006	Yield Potential (t/acre)-: Rootstock Maturity (days after sowing)-

XX

Apple Root Stock	MM9	Improved variety	2006	2006	Yield Potential (t/acre)-: Rootstock Maturity (days after sowing)-
Mango	Chausa	Improved variety	2002	2002	Yield Potential (t/acre)-: 4.0 - 6.0 Maturity (days after sowing)-August
Mango	Bajo Aumchu-kali 1	Improved variety	2002	2002	Yield Potential (t/acre)-: 3.0 - 4.0 Maturity (days after sowing)-July-August
Mango	Bajo Aumchu-kali 2	Improved variety	2002	2002	Yield Potential (t/acre)-: 5.0 - 7.0 Maturity (days after sowing)-July-August
Lucerne Var. Eureka	Lucerne Var. Eureka	Improved variety	2002	2002	Yield Potential (t/acre)-: 1.6 - 2.5 Maturity (days after sowing)-1 yr (Perennial)
Molasses grass	Molasses grass	Improved variety	2001	2001	Yield Potential (t/acre)-: 1.6 - 2.4 Maturity (days after sowing)-1 yr (Perennial)
Banana	Chinichampa	Improved variety	2002	2002	Yield Potential (t/acre)-: 3.0 - 5.0 Maturity (days after sowing)-Sept - April
Banana	Gheukola	Improved variety	2002	2002	Yield Potential (t/acre)-: 5.0 - 7.0 Maturity (days after sowing)-Sept - April
Banana	Jazi	Improved variety	2002	2002	Yield Potential (t/acre)-: 5.0 - 7.0 Maturity (days after sowing)-Sept - April
RICE	Bajo Kaap 1	Improved variety	1999	1999	Yield Potential (t/acre)-: 2.0 - 3.4 Maturity (days after sowing)-145-155
RICE	Bajo Kaap 2	Improved variety	1999	1999	Yield Potential (t/acre)-: 2.0 - 3.4 Maturity (days after sowing)-150-165
RICE	Bajo Maap 1	Improved variety	1999	1999	Yield Potential (t/acre)-: 2.0 - 3.2 Maturity (days after sowing)-150-155
RICE	Bajo Maap 2	Improved variety	1999	1999	Yield Potential (t/acre)-: 2.0 - 3.0 Maturity (days after sowing)-145-155
RICE	BR 153	Improved variety	1989	1989	Yield Potential (t/acre)-: 1.2 - 1.6 Maturity (days after sowing)-140-150
RICE	BW 293	Improved variety	1990	1990	Yield Potential (t/acre)-: 1.2 - 1.8 Maturity (days after sowing)-140-150
RICE	IR 20913	Improved variety	1989	1989	Yield Potential (t/acre)-: 1.6 - 2.4 Maturity (days after sowing)-130-140

Dem			
10 Ve	RICE	IR 64	I
rsion	RICE	Jakar Rey Naab*	Ι
n, In	RICE	Khangma Maap	Ι
ttp:	RICE	No 11	Ι
://ww	RICE	Wengkhar Rey Kaap 2	Ι
/₩.V€	RICE	Wengkhar Rey Kaap-6	Ι
siryd	RICE	Yusi Ray Kaap	Ι
loc.	RICE	Yusi Ray Maap	Ι
COL	Guinea grass	Guinea grass	Ι
Demo Version, http://www.verydoc.com and http://wv	Paspalum Atratum Var. CIAT 26986	Paspalum Atratum Var. CIAT 26986	Ι
Interp	Kikuyu grass	Kikuyu grass	Ι
»://≂	Napier	Napier	Ι
8	Parsley	Paramount	Ι
₩.V	Beans	Borloto	Ι
ery	Beans	Green Arrow	Ι
pdf	Beans	Pusa Parvati	Ι
w.verypdf.com	L	1	1

Tatu	inty
3.5	Ma
Х	xii

RICE	IR 64	Improved variety	1988	1988	Yield Potential (t/acre)-: 2.0 - 3.2 Maturity (days after sowing)-140-155
RICE	Jakar Rey Naab*	Improved variety	2006	2006	Yield Potential (t/acre)-: 1.5 - 2.0 Maturity (days after sowing)-180-195
RICE	Khangma Maap	Improved variety	1999	1999	Yield Potential (t/acre)-: 1.6 - 2.4 Maturity (days after sowing)-120-130
RICE	No 11	Improved variety	1989	1989	Yield Potential (t/acre)-: 1.6 - 2.4 Maturity (days after sowing)-160
RICE	Wengkhar Rey Kaap 2	Improved variety	2002	2002	Yield Potential (t/acre)-: 1.7 - 1.9 Maturity (days after sowing)-160-165
RICE	Wengkhar Rey Kaap-6	Improved variety	2006	2006	Yield Potential (t/acre)-: 1.7 - 1.9 Maturity (days after sowing)-160-165
RICE	Yusi Ray Kaap	Improved variety	2002	2002	Yield Potential (t/acre)-: 2.5 - 3.5 Maturity (days after sowing)-170-180
RICE	Yusi Ray Maap	Improved variety	2002	2002	Yield Potential (t/acre)-: 2.5 - 3.5 Maturity (days after sowing)-170-180
Guinea grass	Guinea grass	Improved variety	2007	2007	Yield Potential (t/acre)-: 2.4 - 3.2 Maturity (days after sowing)-1 yr (Perennial)
Paspalum Atratum Var. CIAT 26986	Paspalum Atratum Var. CIAT 26986	Improved variety	2002	2002	Yield Potential (t/acre)-: 2.0 - 3 Maturity (days after sowing)-1 yr (Perennial)
Kikuyu grass	Kikuyu grass	Improved variety	2001	2001	Yield Potential (t/acre)-: 4.0 - 6.0 Maturity (days after sowing)-1 yr (Perennial)
Napier	Napier	Improved variety	2001	2001	Yield Potential (t/acre)-: 4.0 - 6.0 Maturity (days after sowing)-1 yr (Perennial)
Parsley	Paramount	Improved variety	1990	1990	Yield Potential (t/acre)-: 2.5 - 3.5 Maturity (days after sowing)-130-160
Beans	Borloto	Improved variety	1990	1990	Yield Potential (t/acre)-: 2.0 - 4.0 Maturity (days after sowing)-65-70
Beans	Green Arrow	Improved variety	1999	1999	Yield Potential (t/acre)-: 2.0 Maturity (days after sowing)-60
Beans	Pusa Parvati	Improved variety	1990	1990	Yield Potential (t/acre)-: 2.5 - 3.5 Maturity (days after sowing)-50-60

Demo Version,		
Ver	Beans	Rasm
Sion	Beans	Selec 9**
ı, lt	Beans	Тор С
nttp:	Beans	White no.1*
//w	Pea	Arkel
TWW W	Pea	Usui
.very	Apricot	Bajo Kham 1
ydlo	Apricot	Shaka
http://www.verydoc.com and http://ww	Plum	Jamba Lhakl Chuli
۲ کو	Plum	Oishi
ndi	Plum	Santa
http	Peach	Bajok
w//°°	Peach	Bajok
VWV	Peach	Bathp Super
₩.V	Peach	Nono
rw.verypdf.cor	Pomegranate	Bedar
pdif	Passion fruit	Local
COIM		

Beans	Rasma	Improved variety	1994	1994	Yield Potential (t/acre)-: 2.5 Maturity (days after sowing)-80-90
Beans	Selection 9**	Improved variety	2004	2004	Yield Potential (t/acre)-: 1.5 - 3.0 Maturity (days after sowing)-70-80
Beans	Top Crop	Improved variety	1990	1990	Yield Potential (t/acre)-: 1.0 - 2.0 Maturity (days after sowing)-70-85
Beans	White no.1**	Improved variety	2004	2004	Yield Potential (t/acre)-: 1.5 - 2.5 Maturity (days after sowing)-70-80
ea	Arkel	Improved variety	2002	2002	Yield Potential (t/acre)-: 1.0 - 2.0 Maturity (days after sowing)-65-75
ea	Usui	Improved variety	2002	2002	Yield Potential (t/acre)-: 2.0 - 3.0 Maturity (days after sowing)-90-100
Apricot	Bajo Khamchung 1	Improved variety	2002	2002	Yield Potential (t/acre)-: 2.5 - 4.8 Maturity (days after sowing)-Mid May
Apricot	Shakapara	Improved variety	2002	2002	Yield Potential (t/acre)-: 3.0 - 4.0 Maturity (days after sowing)-May
lum	Jambay Lhakhang Chuli*	Improved variety	2004	2004	Yield Potential (t/acre)-: 4.0 - 5.0 Maturity (days after sowing)-July-August
lum	Oishiwase	Improved variety	2002	2002	Yield Potential (t/acre)-: 5.0 - 6.0 Maturity (days after sowing)-May-June
lum	Santa Rosa	Improved variety	2002	2002	Yield Potential (t/acre)-: 3.0 - 5.0 Maturity (days after sowing)-May-June
each	Bajokham 1	Improved variety	2002	2002	Yield Potential (t/acre)-: 3.0 - 4.0 Maturity (days after sowing)-Mid May
each	Bajokham 2	Improved variety	2004	2004	Yield Potential (t/acre)-: 2.9 - 3.7 Maturity (days after sowing)-July
each	Bathpala Super*	Improved variety	2004	2004	Yield Potential (t/acre)-: 4.0 - 6.0 Maturity (days after sowing)-July-August
Peach	Nonomiwase	Improved variety	2002	2002	Yield Potential (t/acre)-: 5.0 - 8.0 Maturity (days after sowing)-June-July
omegranate	Bedana*	Improved variety	2004	2004	Yield Potential (t/acre)-: 2.5 - 4.0 Maturity (days after sowing)-Late August
assion fruit	Local	Improved variety	2004	2004	Yield Potential (t/acre)-: 1.0 - 2.0 Maturity (days after sowing)-May-June

Pear	Bajo Lhee 1	Improved variety	2004	2004	Yield Potential (t/acre)-: 2.0 - 3.0 Maturity (days after sowing)-August
Pear	Hosui	Improved variety	2002	2002	Yield Potential (t/acre)-: 6.0 - 7.0 Maturity (days after sowing)-Mid August
Pear	Kosui	Improved variety	2002	2002	Yield Potential (t/acre)-: 5.0 - 6.0 Maturity (days after sowing)-July-Early August
Pear	Zhey Lhee *	Improved variety	2004	2004	Yield Potential (t/acre)-: 4.8 - 5.5 Maturity (days after sowing)-Early October
Radish	Bajo Laphu 1	Improved variety	2002	2002	Yield Potential (t/acre)-:12.0 - 20.0Maturity (days after sowing)-45
Radish	Minowase	Improved variety	1990	1990	Yield Potential (t/acre)-: 9.0 - 10.0 Maturity (days after sowing)-50-60
Radish	Spring Tokanashi	Improved variety	1990	1990	Yield Potential (t/acre)-: 8.0 - 10.0 Maturity (days after sowing)-50-80
Sugarcane	Sugarcane	Improved variety	2002	2002	Yield Potential (t/acre)-: 16.0 - 20.0 Maturity (days after sowing)-1 yr (Annual)
Willow	Willow	Improved variety	2001	2001	Yield Potential (t/acre)-: 0.8 - 2.2 Maturity (days after sowing)-3 yr (Fodder tree)
Brinjal	Big Round	Improved variety	1990	1990	Yield Potential (t/acre)-: 2.0 - 4.0 Maturity (days after sowing)-75-90
Brinjal	Paro Local	Improved variety	1990	1990	Yield Potential (t/acre)-: 1.0 - 2.0 Maturity (days after sowing)-90-100
Brinjal	Pusa Purple Long	Improved variety	1990	1990	Yield Potential (t/acre)-: 2.0 - 3.0 Maturity (days after sowing)-90-110
Potato	Desiree	Improved variety	1989	1989	Yield Potential (t/acre)-:15.0 - 18.0Maturity (days after sowing)-90
Potato	Khangma Kaap	Improved variety	2002	2002	Yield Potential (t/acre)-:16.0 -20.0Maturity (days after sowing)-100-105
Potato	Kufri Jyoti	Improved variety	1989	1989	Yield Potential (t/acre)-:20.023.0Maturity (days after sowing)-100-120
Potato	Yusikap	Improved variety	1988	1988	Yield Potential (t/acre)-:20.025.0Maturity (days after sowing)-100-120
Spinach	All Green	Improved variety	1990	1990	Yield Potential (t/acre)-: 4.0 - 10.0 Maturity (days after sowing)-50-60

Spinach	Leaf Beet	Improved variety	2002	2002	Yield Potential (t/acre)-: 4.0 - 10.0 Maturity (days after sowing)-50-70
Stylo Var. CIAT 184	Stylo Var. CIAT 184	Improved variety	2001	2001	Yield Potential (t/acre)-: 4.0 - 12.0 Maturity (days after sowing)-1 yr (Perennial)
White Clover Var. Ladino	White Clover Var. Ladino	Improved variety	2001	2001	Yield Potential (t/acre)-: 3.2 - 4.4 Maturity (days after sowing)-1 yr (Perennial)
Gautemala Grass	Gautemala Grass	Improved variety	2004	2004	Yield Potential (t/acre)-: 1.2 - 2.4 Maturity (days after sowing)-1 yr (Annual)
Bajoka 1	Bajoka 1	Improved variety	1991	1991	Yield Potential (t/acre)-: 1.2 Maturity (days after sowing)-151-155
Bajoka 2	Bajoka 2	Improved variety	1994	1994	Yield Potential (t/acre)-: 1.2 Maturity (days after sowing)-150-155
Sonalika	Sonalika	Improved variety	1988	1988	Yield Potential (t/acre)-: 1.0 Maturity (days after sowing)-160-180
Hairy vetch	Hairy vetch	Improved variety			
Mungbean	Bari Mung - 2	Improved variety	2002	2002	Yield Potential (t/acre)-: 0.3 Maturity (days after sowing)-120-130
Mungbean	KPS-2	Improved variety	2002	2002	Yield Potential (t/acre)-: 0.3 Maturity (days after sowing)-120-130
Table Grapes	Muscate of Alexandria	Improved variety	2004	2004	Yield Potential (t/acre)-: 3.0 Maturity (days after sowing)-August
Table Grapes	Perlette	Improved variety	2004	2004	Yield Potential (t/acre)-: 1.0 Maturity (days after sowing)-June
Maize	Khangma Ashom 1	Improved variety	1999	1999	Yield Potential (t/acre)-: 2.0 Maturity (days after sowing)-140-160
Maize	Khangma Ashom 2	Improved variety	1999	1999	Yield Potential (t/acre)-: 1.6 - 2.0 Maturity (days after sowing)-110-120
Maize	Yangtsipa	Improved variety	1992	1992	Yield Potential (t/acre)-: 1.2 - 1.6 Maturity (days after sowing)-120-130

Mango	Bajo aumchu-kali 3	Improved variety	2010	2010	The mother blocks are located in Lingmethang, Bhur, Nangkhor and Bajo.	
Guava	Bajobab- zeow 1	Improved variety	2010	2010	The mother blocks are located in Bajo.	
Guava	Bajobab- zeow 2	Improved variety	2010	2010	The mother blocks are located in Bajo.	
Chestnut	Wengkhar Sokey	Improved variety	2007	2007	The mother blocks are located in Wengkhar, Khangma and Yusipang.	
Walnut	Kagzi	Improved variety	2002	2002	The mother blocks are located in Paro.	
Walnut	Yusipang 1	Improved variety	2004	2004	The mother blocks are located in Yusipang, Khangma and Jakar	
Walnut	Yusipang 2	Improved variety	2004	2004	The mother blocks are located in Yusipang.	
Cherry	Seneka	Improved variety	1994	1994	The mother blocks are located in Paro.	
Cherry	Jabouny	Improved variety	1994	1994		
Broccoli	Centauro	Improved variety			This is heading type of brocolli. Heads mature at the same time and is more suitable for commercial production.	
Chilli	Yangtse Ema	Improved variety	2007	2007		

Annexure 6: Expenditure Statement.

Activities attached with indicative funds only	budget (USD)	Expenditure (Nu.)	Remarks
Year one (I	Year one (December 2009 to June, 2010	5 June, 2010)	
Lst technical committee meeting	300		4,341.00 Technical committee meeting
Procurement of computers and accessories	3500		1 LCD projector, 1 laptop and 147,640.00 accessories
Hiring of data specialist	3000	3,306.75	
Final information sharing and International biodiversity Year celebration	4000		Information dessimination and 200,000.00 education
Training of TC by Data manager on NISM software and data input	1000		Only refreshement funds incurred as it was in-house training giving by data specialist
Data input and entry	300		
2nd TC meeting	600		
Appraisal to Biodiversity management Board	300		
Miscellaneous	2000	-	
TOTAL Expense till June, 2010	15000	355,367.75	
Year Tw	Year Two (July 2010 to June, 2011	ine, 2011)	
Follow up activities in difference parts of Bhutan with			
FC members + any news members if any			
diving of data entry personnel		30,000.00	
information dessimination through celebration of			
International Biodiversity day	4500	36,000.00	
In-country training on data analysis and management		10,570.00	
Stakeholder consultation workshops and meetings for data gathering & validation and NISM databse training and		200,610.00	
Procurement of data storage accessories and priting supplies	4500	1 1.585.00	
TOTAL Expense till June, 2011		278,765.00	

A

xxviii



Vearthree (July 2011-New, 2011)	2011)		
Gathering information from seven groups of stakeholder	4000	40,51500	40,51500 Meetings, workshops
Miring of cata manager	1500	97,400.00 NBPGR	Hiring of data manager from NBPGR
Develop web page to link up to www.nbc.gov.bt	2000	26	Webpage devloped but payment yet to be paid as vendor asked to improve the webpage
Analysis of data including gaps and princities	1000	68,249.00	Participation in data analysis and report writing training, meetings 69,24900 www.kubiops, etc.
Quality of database and information assessed and improved	3500		Done together with 5H meetings and trainings
Techncial task force meetings	403	5	Final taskforce meeting would be convened to endorse the P6RFA status report
Apppraisal by Biodiversity management board	303		Yet to take place as board meeting did net happen.
Report writing, web page operational, information finalized	303	2,504.00	Report writing done in-house, webpage operat onal budget met from RGcB.
Publish crumtry report in the state of PGR3A including priorities for the future conservation of PGRFA	1003	240	Would be published on y after the endorsement by the SHs
TOTAL Expesse till Nov, 2011 GRAND TOTAL EXPENSE SINCE THE PROJECT	14003	208,768.00	
INCEPTION THE Nev, 2011		842,900,75	
Total project fund (proposed)		1,010,415,00	
Fund balance from the project fund		167,544.25	
CAAA Accoutant National Biodiversity Centre National Biodiversity Centre Secontre Accistant National Biodiversity Centre Secontre and	Project Manager Nistional Rindiversity Centre	entre	Program Brad Mart

Planned activities for the budget balance under the NISM project

Activity	Budget in Nu.
Final workshop with SHs and Biodiversity Board members to endorse	
the PGRFA status	15,000.00
Publication of PGRFA status report (editorial and printing cost)	58,000.00
Payment for the website developer	20,000.00
Training of additional staff of NBC and SH on database and information	
management, including library information.	75,000.00
TOTAL	168,000.00